Jebat: Malaysian Journal of History, Politics & Strategic Studies

51(1)(2024): 78-117

https://doi.org/10.17576/jebat.2024.5101.05

China's Financial Statecraft under Xi Jinping Administration in Selected Southeast Asian Countries

LI JUN & CHIN KOK FAY*

Research Centre for History, Politics and International Affairs, Faculty of Social Sciences and Humanities, Universiti Kebangsaan Malaysia, 43600 Bangi, Selangor, Malaysia

Corresponding author: kfchin@ukm.edu.my

Received: 10 January 2024 Accepted: 03 March 2024

Abstract

With China's economic rise and influence, financial statecraft has increasingly been deployed to serve the country's national interest. The growth of China's financial statecraft in the region has drawn greater media and academic attention. Notwithstanding the abundant literature on China's financial statecraft in Southeast Asia, the previous studies lack a detailed analysis of various financial statecraft instruments deployed by China. To get a better understanding of China's deployment of financial statecraft over the years under Xi Jinping's administration, this article fills the gap in the existing literature by delving into various factors that influenced various financial statecraft instruments with respect to the objectives, trends or patterns and agencies involved in the region. Given Xi's successful bid for continued political rule by eliminating a term limit on the presidency as well as the escalating China-US strategic rivalry, it is important to examine how the interaction of domestic and international forces has shaped the evolution of financial statecraft in Southeast Asia. Due to the changes in domestic politics and shifts in the geopolitics and geoeconomics, an important question that deserves our attention is how these changes has influenced China's deployment of various financial statecraft instruments in different Southeast Asian countries. The paper focuses on two middle-income countries (i.e., Malaysia and Thailand) and two low-income countries (i.e. Cambodia and Laos) in the region.

Keywords: Financial Statecraft; China; Southeast Asia; Xi Jinping; US-China Rivalry

Introduction

The growth of China's financial statecraft in the region has drawn greater media and academic attention. For instance, Chellaney, coined the term "debt trap" over his concern that China's substantial loans for the Belt and Road Initiative (BRI) infrastructure projects in developing countries could leave them vulnerable to China's insurmountable geopolitical sphere of influence. On the contrary, Singh dispels the debt trap narrative and shows that China's financing may provide more "flexibility and breathing space" to developing countries that wish to avoid the imposition of strict austerity measures by the US dominated International Monetary Fund.² While existing literature on China's financial statecraft delves into the debate on the desirability of China's financial statecraft, the paper focuses on its conception and evolvement in Southeast Asia during the Xi Jinping Administration.

China has emerged as Southeast Asia's leading development partner since the countries in the region have become major participants in China's BRI.3 With China's economic rise and influence, financial statecraft has increasingly been deployed to serve the country's national interest. Given Xi's successful bid for continued political rule by eliminating a term limit on the presidency as well as

Jebat 51(1)(2024) | 78

eISSN: 2180-0251

the escalating China-US strategic rivalry, however, it is important to examine how the interaction of domestic and international forces shaped the evolution of financial statecraft in Southeast Asia. Due to the changes in domestic politics and the increasingly adverse external environment, an important question that deserves our attention is how the changes have influenced China's deployment of various financial statecraft instruments in different Southeast Asian countries. Would the export of capital-intensive BRI infrastructure projects remain a key driving factor of China's financial statecraft as pointed out by Lim et al?⁴

The next section reviews the literature on China's deployment of financial statecraft to come up with the theoretical framework to analyse factors shaping the state's deployment of financial statecraft in Southeast Asia. The subsequent two sections respectively zoom in on the influence of domestic factors (in particular, Xi's leadership, bureaucracy, and domestic economic lobbies) and foreign factors (in particular, the US hegemonic influence). This is followed by the scrutiny of how the PRC deployed five financial statecraft instruments differently in Southeast Asia – two middle-income countries, namely Malaysia and Thailand, and two low-income countries, namely Laos and Cambodia. The final section provides the concluding remarks.

1. Literature Review and Theoretical framework

Financial statecraft can be defined as the use of those aspects of economic statecraft directed at influencing international capital flows (or simply financial means) to pursue foreign policy goals.⁵ The use of financial means to promote bilateral or regional economic or trade development suits well with Xi Jinping's foreign policy objectives.⁶ The previous studies on China's financial statecraft can be divided into two categories. The first examines the state's deployment of financial statecraft and the other delves into the impact on or responses of recipient countries. This article is concerned with the first category.⁷

Southeast Asian countries have attracted greater attention not only due to its increasing potential for geopolitical competition but also its growing trade and investment link to China. In an analysis of China's financial statecraft objectives, Kastner and Pearson argue that how China intends to utilize its growing economic power to achieve political clout depends on specific conditions and situations.8 China's national objectives include advancing foreign policy goals, developing the national economy, and promoting economic opportunities. In a study investigating the sources of China's financial statecraft, Zhang and James contend that the core of economic statecraft lies in the leadership's determination to match China's global influence with the scale and scope of its economy. Lim and Mukherjee investigate how different types of international economic transactions involving foreign direct investment, official development assistance, and foreign loans between sending and receiving countries generate security externalities by influencing the latter's security and foreign policy decisions. 10 In Chheang's article, China's economic and investment ties with Southeast Asian countries have led them to support China's economic diplomacy to varying degrees, while they are concerned that power imbalances and economic overdependence on China may limit their foreign policy options and strategic flexibility.¹¹ Overall, these studies indicate that, given China's economic size and global influence, China's financial statecraft is aimed at promoting China's economic development, fostering a good external international security environment, and enhancing China's international influence. On the contrary, Gong takes a different view by arguing that China's economic involvement in Southeast Asian countries is unlikely to have a significant impact on China's strategic and political influence.¹²

As argued by Soong and Chheang, the regional economic cooperation and the sub-regional cooperation mechanisms as important agents for China's overseas development finance. ¹³ Macikenaite's study examines how China uses its economic resources to influence the behavior of other countries to achieve a variety of national goals. China's financial statecraft includes development finance, foreign aid, foreign direct investments, and sanctions are all tools in China's financial statecraft. 14 China's financial statecraft faces competition from Japan, particularly in the area of foreign aid and FDI in Southeast Asian countries based on Katada et al.¹⁵ Zhao contrasts the infrastructure investment operations of China and Japan in Southeast Asia. 16 According to Huang's study, China's foreign aid pattern and rationale emphasize equality, mutual benefit, and non-interference in other nations' domestic affairs.¹⁷ Xu concludes that the concept of change in leadership is a crucial component in shifting China's strategic aid focus and that changes in international circumstances have brought pressure in different ways.¹⁸ Those suggests that China's financial statecraft has been influenced by international influence. Trinidad contrasts aid provided by the Chinese government with aid provided through the Development Assistance Commission (DAC). He finds that China's foreign aid is as good as the DAC, with no strings attached or political conditions.¹⁹ According to Rabe and Kostka's study, the "Digital Silk Road" (DSR) statement shows Chinese government supporting for global digital investments. ²⁰ As argued by Mulakala, DSR cooperation connectivity facilitates digital applications, trade, and financial integration between China and ASEAN.²¹

In addition, there are studies which examine the role of China's financial statecraft agents. Wu and Pan focused on research based on the means and goals of BRI. His study indicates a link between the BRI and China's financial statecraft.²² The article by Lim et al. reflects that China's financial statecraft has different implementers. As the interplay of diverse interests between the government bureaucracy and enterprises at different levels, they have different approaches.²³ Liu investigates the China Investment Corporation (CIC) as a sovereign fund agent, concentrating on its sources, shareholders, investment preferences, goals, purpose, performance, and development. Furthermore, several Chinese departments compete in the CIC, as well as how the CIC supports the BRI.

The way China's financial statecraft operates has three characteristics: One is that China's financial statecraft is tightly integrated with China's technology and engineering construction skills. Second, unlike the IMF conditional loans, China's financial statecraft imposes no political conditions. Third, China's financial statecraft will formulate equivalent measures based on the recipient country's specific actual situation and development strategy. The purpose of China's financial statecraft is to ensure the security of energy, raw material, and export product markets, to develop the country's economy, to advance foreign policy objectives, to create a favorable regional security environment, and to increase the country's global clout.

Based on these studies as summarized in Table 1, there are five financial statecraft instruments deployed by China in Southeast Asian countries although none of the previous studies incorporate them in their research. Notwithstanding the abundant literature on China's financial statecraft in Southeast Asia, the previous studies lack a detailed analysis of various financial statecraft instruments deployed by China. To get a better understanding of China's deployment of financial statecraft over the years under Xi Jinping's administration, this article fills the gap in the existing literature by delving into five financial statecraft instruments with respect to the objectives, trends or patterns and agencies involved in the region.

Drawing inspiration from Wang's article²⁴, the paper examines how the international-domestic interactions shaped China's financial statecraft in Southeast Asia. As shown in Figure 1, leadership, bureaucracy, and economic lobbies are the important domestic factors that influence China's financial statecraft. China, a predominantly geo-politically independent state can base its financial statecraft policy on domestic factors when the international environment is stable. Domestic factors include

leadership, government bureaucracy, and economic lobby. China's financial statecraft is significantly affected by the considerations of its domestic leadership, the interaction of bureaucracy, and the lobbies of interest groups. Following the successful bid for continued political rule by eliminating a term limit on the presidency Xi Jinping reinforced his position at the center of the Political Bureau of the Central Commission.

Table 1: Previous studies on the instruments of China's financial Statecraft

| Previous Studies | Overseas Development | Foreign Direct Investment | Foreign Aid | RMB Internationalisation | Digital Yuan, Finance, |
|---------------------------|----------------------|---------------------------|-------------|--------------------------|------------------------|
| | Finance (ODF) | (FDI) | | | Payment |
| LIU (2023) | ~ | | | | |
| Rabe and Kostka (2023) | | | | | 7 |
| Lim and Ji (2022) | | 7 | | | |
| Soong (2022) | > | | | | |
| Chin (2021) | | ۴ | | | |
| Mulakala (2020) | | | | | 7 |
| Macikenaite (2020) | 7 | ۶ | 7 | | |
| Huang (2020) | | | > | | |
| Lim and Mukherjee(2019) | <i>↑</i> (6: | ~ | | | |
| Xu (2020) | | | ۴ | | |
| Gong (2019) | 7 | 7 | | 7 | |
| Zhao (2018) | | 7 | | | |
| Chheang (2018) | <i>></i> | <i>></i> | | | |
| Wu and Pan (2018) | ۴ | ~ | | <i>></i> | |
| Katada and Armijo (2017) | 7) | <i>></i> | <i>></i> | | |
| Kong and Gallagher (2017) | 17) | > | | | |
| Trinidad (2016) | | | > | | |
| Wu and Wei (2014) | | | | > | |

Source: Authors' compilation

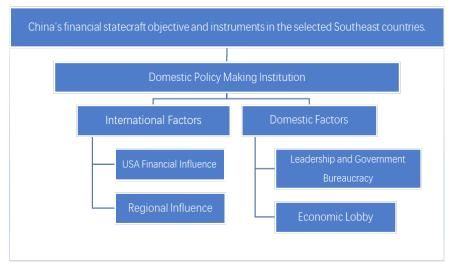


Figure 1: Analytical framework of China's financial statecraft making decision process of objectives and instruments in the selected Southeast Asian countries.

Sources: Analytical Framework structure from Wang, 2017.

2. Xi's Leadership, Bureaucracy and Lobbies

The diplomatic philosophy of Xi Jinping is to "promote the construction of a new type of international relations, promote the construction of a community with a shared future for mankind, and continuously create major-country diplomacy with Chinese characteristics", emphasizing the need to adhere to diplomacy for the people, the independent foreign policy of peace, and win-win cooperation. ²⁵ Unlike the previous Presidents, Xi's diplomatic philosophy is more optimistic and proactive. His foreign policy intends to make a more active contribution to international governance than that of its predecessors in China. BRI has been written into the Party Constitution of the Communist Party of China²⁶, and "promoting the construction of a community with a shared future for mankind" has been written into the Constitution²⁷. Connecting with Asia and Europe motivates China to assume the primary responsibility for financing development. In addition to providing developing countries with development funds, the BRI can also facilitate greater economic integration between China and developing nations.

Figure 3 displays the decision-making process of the Chinese government leadership regarding China's financial statecraft, as well as the jurisdiction of each major agencies, the ownership structure of state-owned financial institutions, and the corresponding implementation measures of China's financial statecraft. First, China's sole ruling party is the Communist Party of China (CPC). The Political Bureau of the Central Commission is the highest-ranking organization of the Communist Party of China (CPC)²⁸, and its offices and executive departments are the various institutions of the party, government, and military. President Xi Jinping is the CPC Central Commission's general secretary. The Central Finance and Economics Commission will present the national economic work objectives and significant strategies at its annual meeting. Primer Li Qiang is the second-ranking member of the Political Bureau of the Central Commission, and he presides over the State Council. It coordinates the China Securities Regulatory Commission (CSRC)²⁹, the State Administration of Financial Supervision and Administration (NAFR)³⁰, the Ministry of Finance (MOF)³¹, the National Development and Reform Commission (NDRC)³², State-owned Assets Supervision and Administration of the State Council (SASAC)³³, the People's Bank of China (PBC)³⁴, and other ministries.

The following are the operational agencies and the state-level management organizations mentioned above. The PBC plays a key part in China's foreign monetary policy, and its functions include "formulating and implementing monetary policy, maintaining financial stability, and providing financial services", as demonstrated by Renminbi (RMB) internationalization, digital RMB/Yuan, finance and payment. PBC administers the State Administration of Foreign Exchange (SAFE). It serves to determine China's financial statecraft in Southeast Asia in foreign exchange lending, international settlement, and foreign exchange market management. SAFE has full ownership of Wutongshu Investment Platform Co., Ltd. 35 Wutongshu Investment Platform Co., Ltd is the major shareholder of the Export-Import Bank of China (CEXIM)³⁶, and the other shareholder is the Ministry of Finance³⁷. China Development Bank's (CDB)³⁸ three principal shareholders are Wutongshu Investment Platform Co., Ltd, Central Huijin Investment Company Limited³⁹, and the Ministry of Finance. Central Huijin Investment Company Limited wholly owned subsidiary of China Investment Corporation (CIC)⁴⁰. CIC is a wholly owned subsidiary of the State-owned Assets Supervision and Administration Commission (SASAC)⁴¹ of the State Council. CIC is a wholly owned subsidiary of SASAC of the State Council. SASAC of the State Council is to perform the responsibility of the funds on behalf of the state.

There are three development and policy banks in China. CDB is a development financial institution, and CEXIM and the Agricultural Development Bank of China (ADBC)⁴² are policy financial institutions. In addition to funding domestic infrastructure, pillar industries, and other "important projects", CDB is also responsible for assisting PBC in implementing monetary policy and issuing non-concessional loans for overseas investment. CEXIM is an export credit institution specializing in supporting the export and investment of Chinese enterprises and is a national policy bank. ADBC currently does not provide overseas financing business.

China's overseas development finance continue to dominate the business of the CEXIM and CDB, but foreign direct investment has grown in recent years. CEXIM and CDB are very important implementation tools for China's financial statecraft. Additionally, both CEXIM and CDB offer offshore RMB bonds. After 2010, offshore RMB bonds started a period of rapid expansion, and bond issuers extended from early Chinese policy banks and commercial banks to overseas financial institutions, multinational corporations, international organizations, and Hong Kong-listed Chinese corporations. ⁴³ CDB and CEXIM have rich experience and knowledge in foreign cooperation, which is of great help to the measures of China's financial statecraft.

China's foreign aid is based on its principles, which have no requirement for political conditions.⁴⁴ Southeast Asian nations received financial aid from China in the form of debt relief⁴⁵, low- and no-interest loans⁴⁶, and other tangible ways. In 2018, the Ministry of Commerce formulated foreign aid policies and programs, prepared foreign aid plans, determined foreign aid projects, and managed the scale and use of foreign aid, which were assigned to the China International Development Cooperation Agency (CIDCA)⁴⁷. CIDCA is an agency directly under the State Council of the People's Republic of China at the vice-ministerial level in charge of foreign aid affairs.

China's foreign direct investment (FDI) is a crucial instrument of China's financial statecraft. China's outward FDI will reach US\$178.82 billion in 2021, ranking second in the world. As of the end of 2021, China's 28,600 domestic investors had made a total of \$2,785.15 billion in net foreign direct investment, which was spread among 46,000 foreign direct investment businesses in 190 countries. State-owned enterprises accounted for 51.6% of foreign non-financial direct investment at the end of 2021. The State Council's State-owned Assets Supervision and Administration Commission oversees these state-owned firms.

China Investment Corporation (CIC) was founded in 2007 as China's sovereign wealth fund incorporated by China's company law, with a registered capital of \$200 billion⁵⁰. The company was established as a vehicle to diversify China's foreign exchange holdings and seek maximum returns for its shareholders within acceptable risk tolerance. CIC has three subsidiaries, CIC International Co., Ltd. (CIC International), CIC Capital Corporation (CIC Capital), and Central Huijin Investment Ltd. (Central Huijin). CIC International and CIC Capital are important conduits for China to implement financial statecraft.

In October 2022, Xi Jinping was re-elected as the general secretary of the CPC and formed a seven-member Standing Commission of the Party Central Commission. The financial reform of President Xi's third term stresses consolidated and unified central government leadership and control. Figures 2 and 3 shows the changes in China's financial statecraft internal decision-making bureaucracy. At the plenary session of the 14th National People's Congress of China on March 7, 2023, the State Council made a declaration regarding its institutional reform agenda. The most notable points are concentrated on the financial system, manifesting themselves mostly in (1) Establishing the State Administration of Financial Supervision and Administration on the basis of the China Banking and Insurance Regulatory Commission; (2) Changing the China Securities Regulatory Commission from a public institution directly under the State Council to a unit directly under the State Council; (3) Promoting the reform of the branches of the PBC; (4) Establishing a local financial management system dominated by local agencies of the PBC. The CPC's financial leadership is strengthened by this institutional transformation since China's government gives priority to financial activity. The growth of the financial system will be aided by national financial regulation. To strengthen the CPC Central Commission's centralized and unifying leadership over financial work, the Financial Stability and Development Commission of the State Council and its offices are no longer retained, and the responsibilities of the Office of the Financial Stability and Development Commission of the State Council are transferred to the National Administration of Financial Regulation. Additionally, the reestablishment of the Central Financial Work Committee, an agency of the Party Central Committee, leads party building in the financial system, implements the Party's lines, principles, policies, and relevant instructions and decisions of the Party Central Committee and the State Council, and assists the Central Committee. The Organization Department manages the central management cadres of the financial system, supervises the financial system's leadership at all levels, and leads cadres to implement the party's lines, principles, policies, and compliance with laws and regulations. Institutional-local party committee connections.

In China, lobbying is typically directed at administrative agencies and law enforcement officials, as opposed to legislators as China's domestic and foreign policies formulated by the central government are implemented by different agencies. Local government lobby groups had certain influence on China's financial statecraft, especially in the implementation of policies and programs. An example of stakeholder lobbying came from Ma Zhengshu, chairman of Hongyu Group Co., Ltd. and member of the Yunnan Provincial Committee of the Chinese People's Political Consultative Conference, who proposed in 2015 that Yunnan should accelerate the promotion of cross-border RMB settlement business in Laos, Myanmar, and other countries, which was conducive to promoting business.⁵¹ In 2016, the People's Government of Yunnan Province issued an announcement regarding five implementation plans to enhance financial innovation capabilities and construct financial service centers for South Asia and Southeast Asia.⁵² The circular made it clear that Yunnan Province intended to expand the cross-border use of RMB, intensify exchanges and cooperation with financial regulatory authorities in neighboring nations, and increase financing support for significant projects.

3. Escalating US-China Rivalry

As Graham Allison's Thucydides' Trap argues, when the growth of an emerging power threatens the international hegemony of existing power, the two sides will directly engage in conflict. Since 2018, the Trump administration (January 20, 2017-January 20, 2021) has manifestly shifted toward rivalry and hostility with China. Adhering to his "America First" policy⁵³, the scope for collaboration between the US and China had reduced significantly. The US policy toward China shifted from strategic competition to rivalry. Policy measures to contain China-gained currency such as a ban on Huawei⁵⁴ and ZTE equipment⁵⁵, currency manipulator designation, sanctions under the Uyghur Human Rights Policy Act⁵⁶, sanctions under the Hong Kong Autonomy Act⁵⁷, and prohibition of investment in companies linked to China's military.

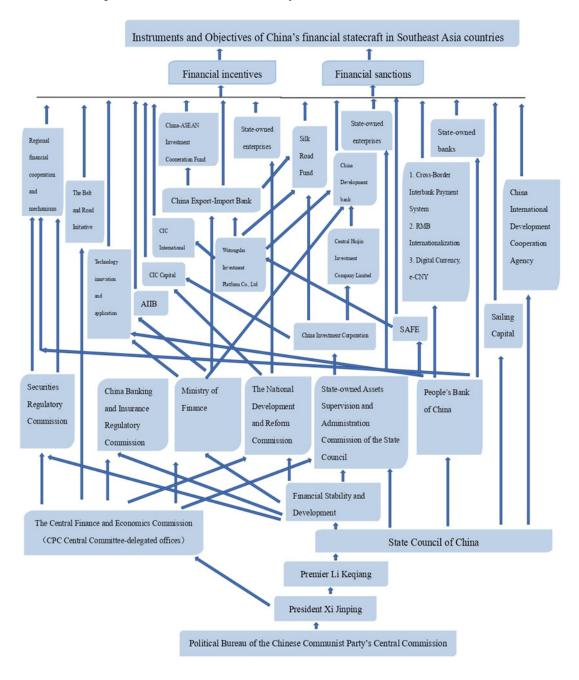


Figure 2: China's financial statecraft internal decision-making bureaucracy before Xi's 3rd Term as President (2013.3-2023.3).

Source: Authors' compilation.

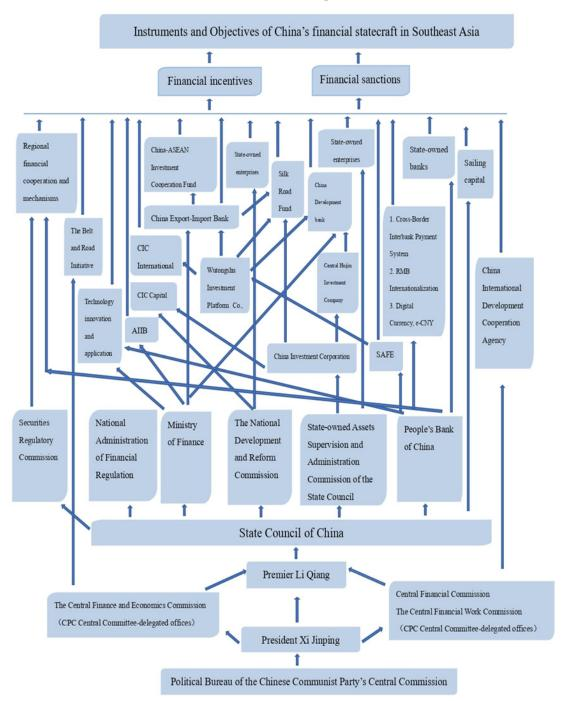


Figure 3: China's financial statecraft internal decision-making bureaucracy after Xi's 3rd Term as President (2023.3-present).

Source: Authors' compilation.

The Biden administration (January 20, 2021 to present) continues to contain China albeit in different ways from that of the Trump administration. Biden emphasized the role of allies and continued to repress China in a variety of areas, including intellectual property rights, technology transfer, subsidies, industrial policies, science and technology. The US imposes unilateral sanctions on the Chinese government, businesses, organizations, and individuals. The U.S. released a new version of the Indo-Pacific Strategy by the White House in February 2022⁵⁸, the Indo-Pacific Economic Framework in May⁵⁹, the U.S. introduced the Chip and Science Act of 2022 in August 2022⁶⁰, and then the U.S. Department of Commerce published the Export Administration Regulations⁶¹, and the U.S. released the Taiwan Policy Act of 2022⁶², which seeks to stir up disputes in the Taiwan Straits while carrying out the chip competition in an attempt to block China's rising posture in one fell swoop.

The escalating strategic rivalry between the US and China has an impact on China's deployment of financial statecraft. Concern over the weaponisation of the US dollar and the US-dominated international payment, and settlement systems has compelled China to actively promote RMB internationalization to prevent China's financial systemic risks, and accelerate the reduction of reliance on the US dollar (see Wen, 2023).⁶³ To this end, Beijing expedited the efforts to expand the members of the Cross-Border Interbank Payment System (CIPS) which was launched in 2015 for global use, to support settlement of global trade in goods and services, cross-border investment, financing and individual remittance. Although digital yuan, known as e-CNY which was designed in the pilot phase mainly for domestic retail payments, the PBC actively responded to initiatives of G20 and other international organisations on boosting cross-border payments, and exploring the applicability of Central Bank Digital Currency (CBDC) in cross-border scenarios.⁶⁴

4. Deployment of China's financial statecraft in Southeast Asia

China actively participates in regional financial cooperation and mechanisms in Southeast Asia. Given their growing trade and investment relations, both would further enhance collaboration in the financial areas. Such cooperation and mechanisms which include bilateral cooperation agreements, regional financial cooperation institutions and mechanisms, collaboration between financial institutions, and cooperation on financial initiatives provide China with the means to strengthen ties with Southeast Asian countries. Institutions and mechanisms for regional financial cooperation typically implement projects in tandem with China's financial statecraft. For instance, bilateral swap agreements facilitate the RMB internationalization in Southeast Asian nations. ASEAN+3 and the Mekong Cooperation Mechanism typically collaborate with the China's overseas development finance. China's central bank and Southeast Asian central banks collaborate to enhance RMB internationalization.

These cooperation organizations are often combined with national funds to promote regional cooperation for economic and social development between Southeast Asian countries and China. For example, the China-ASEAN Investment Cooperation Fund, Silk Road Fund, and Lancang-Mekong Cooperation Fund. China's overseas development finance is an essential tool of China's financial statecraft in Southeast Asia. Table 2 shows that from 2007 to 2023 China's government invested more than \$235 billion to overseas funds. The establishment of China's overseas development finance or funds (ODF) peaked in 2013. In 2023, the second phase of China's government's investment funds has been put in place despite relatively lower new overseas development funds. China's ODF are mostly used for infrastructure, resource development, industrial cooperation, financial cooperation, and other projects. In the context of the escalating rivalry between China and the US, China's participation in regional financial cooperation and mechanisms would safeguard domestic financial safety and address external challenges. The following subsections scrutinize the deployment of China's five

financial statecraft instruments in Southeast Asia's two middle-income countries (namely Malaysia and Thailand), and two low-income countries (namely Lao and Cambodia).

4.1 China's ODF

China's ODF, which is quasi-governmental in nature, aims to serve national strategies. China's ODF comprises (1) grants, interest-free loans and concessional loans – known as foreign assistance or foreign aid in China or official development assistance (ODA) by the Organisation for Economic Cooperation and Development (OECD) as well as (2) non-aid-based finance, which includes preferential buyer credits and export credits, non-concessional loans issued by policy banks or state-owned banks and insured by the official insurance company, and financial cooperation and development fund investments. While the first which is discussed in detail in section 4.3 only accounts for a small proportion, the bulk of China's ODF involves the latter provided using various non-aid-based financial instruments to support development projects, including loans, equity investments, and export/import credits for promoting China's overseas trade and investment.

China's ODF in ASEAN countries which has brought closer regional economic cooperation not only serves Beijing's economic but also political interests. The management agencies of China's ODF are the Ministry of Finance, the National Development and Reform Commission, and the PBC. The China Development Bank, China's Exim Bank, China Investment Corporation, and State Administration of Foreign Exchange are administrative agencies under Chinese government policies such as "Reform and Opening up" and BRI. While the management agencies provide financial support, oversight, and planning, the administrative agencies provide funding for the recipient countries using global, regional, and sub-regional funds.

Table 2: China's Overseas Development Finance

| 2007 1. China-Africa Development Funds (CAD Funds) CDB NA Some bilateral projects between CI 2008 N/A N/A N/A N/A 2009 N/A N/A N/A 2000 N/A N/A N/A 2010 1 China-ASEAN Investment EXIM Bank 1 China and ASEAN 2010 1 China-ASEAN Investment EXIM Bank 1 China and ASEAN 2011 2 China-Portuguese Speaking Countries CDS Capital and Macao Industrial and Commercial 1 Portuguese Speaking Countries CDS 2011 2 China-Portuguese Speaking Countries CDS Capital and Macao Industrial and Commercial 0 5 China and ASEAN 2012 1 China-ASEAN Maritime Cooperation Funds No information No information N/A China and ASEAN 2012 1 China-Central and Eastern Europe Investment Silk Road Funds, and CEE Equity Partners 4 70% invested in Russia, and 30% invested 2012 1 China-Canada Natural Resources Investment EXIM Bank Public Investment Funds 70 Intima Analysia, and 30% invested 2013 | Year of | Year of found China's overseas development funds | s Main funds source | Size (billion US\$) | The geographical scope of investment |
|--|---------|--|--|---------------------|---|
| 2. Mandarin Funds EXIM Bank, CDB, Italian Bank of San Paolo N/A < | 2007 | | CDB | 50 | Africa |
| i. China-ASEAN Investment EXIM Bank N/A N/A i. China-ASEAN Investment EXIM Bank 1 Cooperation Funds(j) Cooperation Funds(j) 1 2. China-Portuguese Speaking Countries CDB Capital and Macao Industrial and Commercial 1 2. China-ASEAN Maritime Cooperation Funds No information 0.5 2. China-ASEAN Maritime Cooperation Funds No information 0.5 1. China-Central and Eastern Europe Investment No information 1.5 2. China-Central and Eastern Europe Investment China EXIM Bank and Hungarian EXIM Bank, 1.5 3. Russia-China Investment Funds Silk Road Funds, and CEE Equity Partners 4 4. China-Canada Natural Resources Investment EXIM Bank 1.0 Cooperation Funds Public Investment Funds of Saudi Arabia 2 1. China-Central and Eastern Europe Investment EXIM Bank, Hungarian Export-Import Bank 0.435 2. China-Central and Eastern Europe Investment EXIM Bank 0.435 2. China-Central and Eastern Europe Investment EXIM Bank 0.435 2. China-Central and Eastern Europe Investment EXIM Bank 0.435 2 | | 2. Mandarin Funds | EXIM Bank, CDB, Italian Bank of San Paolo | N/A | Some bilateral projects between China and Italy |
| 1. China-ASEAN Investment EXIM Bank In Cooperation Funds(I) 2. China-Portuguese Speaking Countries CDB Capital and Macao Industrial and Commercial Cooperation and Development Funds 3. China-Portuguese Speaking Countries CDB Capital and Macao Industrial and Commercial Cooperation and Development Funds 3. China-China-Indonesia Maritime Cooperation Funds 4. China-Central and Eastern Europe Investment China EXIM Bank and Hungarian EXIM Bank, Cooperation Funds 5. China-Central and Eastern Europe Investment China EXIM Bank Cooperation Funds 6. China-Central and Eastern Europe Investment EXIM Bank Cooperation Funds 7. China-Central and Eastern Europe Investment EXIM Bank Cooperation Funds 7. China-Central and Eastern Europe Investment EXIM Bank Hungarian Export-Import Bank Cooperation Funds 7. China-Central and Eastern Europe Investment EXIM Bank, Hungarian Export-Import Bank Cooperation Funds (I) EXIM Bank, Hungarian Export-Import Bank Cooperation Funds (I) EXIM Bank Expital Cooperation Funds (I) EXIM Bank America Infrastructure Funds 7. Special Loan Program for China-Latin SAFE Capital Contract Infrastructure Funds 8. Safe Capital Cooperation Funds 8. Safe Capital Capital China-Latin America Infrastructure Funds 8. Safe Capital Capital China-Latin Cooperation Funds 8. Safe Capital Capital China-Latin China-Latin Cooperation Funds 8. Safe Capital Cap | 2008 | | N/A | N/A | N/A |
| 1. China-ASEAN Investment ExIM Bank EXIM Bank Cooperation Funds(I) 2. China-Portuguese Speaking Countries CDB Capital and Macao Industrial and Commercial 1 Cooperation and Development Funds Development Funds Oberation Eximal Eximation Societation Funds No information Seemingly inactive 0.5 1. China-ASEAN Maritime Cooperation Funds No information Nida Schina-Indonesia Maritime Cooperation Funds No information No information Nida Schina-Indonesia Maritime Cooperation Funds No information Nida Silk Road Funds, and CEE Equity Partners 1.5 2. China-Central and Eastern Europe Investment China EXIM Bank and Hungarian EXIM Bank, 1.5 3. Russia-China Investment Funds CIC, Russian Direct Investment Funds, Public Investment Funds of Saudi Arabia 1.0 4. China-Canada Natural Resources Investment EXIM Bank Hungarian Export-Import Bank 0.435 Cooperation Funds Silk Road Funds (I) EXIM Bank, Hungarian Export-Import Bank 0.435 Cooperation Funds(I) EXIM Bank Hungarian Export-Import Bank 30 3. Special Loan Program for China-Latin SafeE Capital 30 4. Special Loan Program for China-Latin SafeE Capital 30 | 2009 | | N/A | N/A | N/A |
| Cooperation Funds(I) 2. China-Portuguese Speaking Countries CDB Capital and Macao Industrial and Commercial 1 Cooperation and Development Funds Development Funds 0.5 1. China-ASEAN Maritime Cooperation Funds No information Semingly inactive 0.5 2. China-Central and Eastern Europe Investment China EXIM Bank and Hungarian EXIM Bank, 1.5 Cooperation Funds Silk Road Funds, and CEE Equity Partners 4 3. Russia-China Investment Funds CIC, Russian Direct Investment Funds, Public Investment Funds, Public Investment Funds of Saudi Arabia 1 4. China-Canada Natural Resources Investment EXIM Bank Development Funds, Public Investment EXIM Bank Development Funds of Saudi Arabia 1 5. China-Central and Eastern Europe Investment EXIM Bank, Hungarian Export-Import Bank 0.435 Cooperation Funds(I) EXIM Bank, Hungarian Export-Import Bank 0.435 Cooperation Funds(I) EXIM Bank Bank 0.435 | 2010 | | EXIM Bank | 1 | China and ASEAN |
| 2. China-Portuguese Speaking Countries CDB Capital and Macao Industrial and Commercial 1 Cooperation and Development Funds Development Funds China-ASEAN Maritime Cooperation Funds 1. China-Indonesia Maritime Cooperation Funds 2. China-Central and Eastern Europe Investment China EXIM Bank and Hungarian EXIM Bank, 1.5 Cooperation Funds 3. Russia-China Investment Funds Cooperation Funds 4. China-Canada Natural Resources Investment Cooperation Funds Cooperation Funds 1. China-Canada Natural Resources Investment EXIM Bank Cooperation Funds Cooperation Funds 1. China-Central and Eastern Europe Investment EXIM Bank, Hungarian Export-Import Bank Cooperation Funds 1. China-Central and Eastern Europe Investment EXIM Bank, Hungarian Export-Import Bank Cooperation Funds 1. Silk Road Funds (1) EXIM Bank EXIM Bank America Infrastructure Funds 2. Special Loan Program for China-Latin SAFE Capital America Infrastructure Funds | | Cooperation Funds(I) | | | |
| Cooperation and Development Funds China-ASEAN Martitime Cooperation Funds I. China-Indonesia Maritime Cooperation Funds Cooperation Funds Silk Road Funds, and CEE Equity Partners Silk Road Funds, and CEE Equity Partners Cooperation Funds Silk Road Funds, and CEE Equity Partners Silk Road Funds, and CEE Equity Partners CIC, Russian Direct Investment Funds, Dublic Investment Funds Cooperation Funds Cooperation Funds 1. China-Canada Natural Resources Investment Cooperation Funds Cooperation Funds 1. China-Central and Eastern Europe Investment Cooperation Funds Cooperation Funds 1. China-Central and Eastern Europe Investment Cooperation Funds SAFE Capital Silk Road Funds (1) EXIM Bank, Hungarian Export-Import Bank Cooperation Funds 1. Silk Road Funds (1) EXIM Bank America Infrastructure Funds 2. Special Loan Program for China-Latin SAFE Capital America Infrastructure Funds | | | apital and Macao Industrial and Commercial | 1 | Portuguese Speaking Countries |
| China-ASEAN Maritime Cooperation Funds 1. China-Indonesia Maritime Cooperation Funds 2. China-Central and Eastern Europe Investment 2. China-Central and Eastern Europe Investment 3. Russia-China Investment Funds 4. China-Canada Natural Resources Investment 4. China-Canada Natural Resources Investment 5. China-Canada Natural Resources Investment 6. Cooperation Funds 7. China-Canada Natural Resources Investment 7. China-Canada Natural Resources Investment 8. China-Canada Natural Resources Investment 9. China-Canada Natural Resources Investment 1. China Co-financing Funds for Latin America 2. China-Central and Eastern Europe Investment 1. Silk Road Funds 2. Special Loan Program for China- Latin America Infrastructure Funds America Infrastructure Funds America Infrastructure Funds 1. Silk Road Funds 2. Special Loan Program for China- Latin America Infrastructure Funds America Infrastructure Funds America Infrastructure Funds | | Cooperation and Development Funds | Development Funds | | |
| 1. China-Indonesia Maritime Cooperation Funds No information N/A 2. China-Central and Eastern Europe Investment China EXIM Bank and Hungarian EXIM Bank 1.5 2. China-Central and Eastern Europe Investment CIC, Russian Direct Investment Funds, 4 3. Russia-China Investment Funds CIC, Russian Direct Investment Funds, 10 4. China-Canada Natural Resources Investment EXIM Bank 10 Cooperation Funds PBoC and IDB 2 1. China Co-financing Funds for Latin America PBoC and IDB 2 2. China-Central and Eastern Europe Investment EXIM Bank, Hungarian Export-Import Bank 0.435 Cooperation Funds (I) EXIM Bank Hungarian Export-Import Bank 20 1. Silk Road Funds (I) EXIM Bank America Infrastructure Funds 30 2. Special Loan Program for China- Latin SAFE Capital 30 | 2011 | China-ASEAN Maritime Cooperation Funds | No information, seemingly inactive | 6.5 | China and ASEAN |
| 2. China-Central and Eastern Europe Investment Cooperation Funds Silk Road Funds, and CEE Equity Partners 3. Russia-China Investment Funds CIC, Russian Direct Investment Funds, Public Investment Funds Cooperation Funds Cooperation Funds 1. China Co-financing Funds for Latin America Cooperation Funds 1. China Co-financing Funds for Latin America Cooperation Funds 1. China Co-financing Funds for Latin America Cooperation Funds 1. Silk Road Funds 2. China-Central and Eastern Europe Investment Cooperation Funds(I) 2. Special Loan Program for China-Latin America Infrastructure Funds America Infrastructure Funds EXIM Bank Hungarian EXIM Bank Cooperation SAFE Capital 30 | 2012 | | No information | N/A | China and Indonesia |
| Cooperation Funds 3. Russia-China Investment Funds CIC, Russian Direct Investment Funds, Public Investment Funds of Saudi Arabia 4. China-Canada Natural Resources Investment Cooperation Funds 1. China Co-financing Funds for Latin America Cooperation Funds Cooperation Funds(I) EXIM Bank, Hungarian Export-Import Bank Cooperation Funds(I) 2. Special Loan Program for China- Latin Sake Capital America Infrastructure Funds 30 4 6 7 7 7 7 7 7 7 7 7 7 7 7 | | 2. China-Central and Eastern Europe Investment | China EXIM Bank and Hungarian EXIM Bank, | 1.5 | Central and Eastern Europe |
| 3. Russia-China Investment Funds CIC, Russian Direct Investment Funds, 4. China-Canada Natural Resources Investment EXIM Bank 10 Cooperation Funds PBoC and IDB 2 1. China Co-financing Funds for Latin America PBoC and IDB 2 2. China-Central and Eastern Europe Investment EXIM Bank, Hungarian Export-Import Bank 0.435 Cooperation Funds(I) EXIM Bank 20 1. Silk Road Funds (I) EXIM Bank 20 2. Special Loan Program for China- Latin SAFE Capital 30 America Infrastructure Funds 30 | | Cooperation Funds | Silk Road Funds, and CEE Equity Partners | | 70% invested in Russia, and 30% invested in China |
| 4. China-Canada Natural Resources Investment EXIM Bank EXIM Bank 100 Cooperation Funds 1. China Co-financing Funds for Latin America PBoC and IDB 2. China-Central and Eastern Europe Investment EXIM Bank, Hungarian Export-Import Bank 0.435 1. Silk Road Funds (I) EXIM Bank EXIM Bank SAFE Capital Capital Coan Program for China-Latin SAFE Capital Sale Sale Sale Sale Sale Sale Sale Sa | | 3. Russia-China Investment Funds | CIC, Russian Direct Investment Funds, | | |
| 4. China-Canada Natural Resources InvestmentEXIM Bank10Cooperation FundsPBoC and IDB21. China Co-financing Funds for Latin AmericaPBoC and IDB22. China-Central and Eastern Europe InvestmentEXIM Bank, Hungarian Export-Import Bank0.435Cooperation Funds(I)EXIM Bank201. Silk Road Funds (I)EXIM Bank202. Special Loan Program for China-LatinSAFE Capital30America Infrastructure Funds30 | | | Public Investment Funds of Saudi Arabia | | |
| Cooperation Funds 1. China Co-financing Funds for Latin America 2. China-Central and Eastern Europe Investment EXIM Bank, Hungarian Export-Import Bank Cooperation Funds(I) 1. Silk Road Funds (I) 2. Special Loan Program for China- Latin SAFE Capital SAFE Capital 30 | | 4. China-Canada Natural Resources Investment | EXIM Bank | 10 | Energy Resources in North America |
| 1. China Co-financing Funds for Latin America PBoC and IDB 2 2. China-Central and Eastern Europe Investment EXIM Bank, Hungarian Export-Import Bank 0.435 Cooperation Funds(I) EXIM Bank 20 1. Silk Road Funds (I) EXIM Bank 20 2. Special Loan Program for China- Latin SAFE Capital 30 America Infrastructure Funds 30 | | Cooperation Funds | | | |
| 2. China-Central and Eastern Europe Investment EXIM Bank, Hungarian Export-Import Bank 0.435 Cooperation Funds(I) EXIM Bank 20 2. Special Loan Program for China- Latin SAFE Capital 30 America Infrastructure Funds | 2013 | | PBoC and IDB | 2 | Latin America |
| Cooperation Funds(I) 1. Silk Road Funds (I) 2. Special Loan Program for China- Latin SAFE Capital America Infrastructure Funds | | 2. China-Central and Eastern Europe Investment | EXIM Bank, Hungarian Export-Import Bank | 0.435 | |
| Silk Road Funds (I) Special Loan Program for China- Latin America Infrastructure Funds EXIM Bank 20 30 America Infrastructure Funds | | Cooperation Funds(I) | | | |
| SAFE Capital | 2014 | | EXIM Bank | 20 | Latin America |
| America Infrastructure Funds | | 2. Special Loan Program for China- Latin | SAFE Capital | 30 | Latin America |
| | | America Infrastructure Funds | | | |

| 1 | П | No. 1. Acres de la constante | Cinc Almin Troop | The state of the s |
|---------------|--|--|----------------------------|--|
| rear of found | ound China's overseas development lunds | Main lunds source | Size (billion USS) | The geographical scope of investment |
| 2014 | 3. China-LAC Cooperation Funds (CLAC Funds) | SAFE (80%) and CDB (20%) | 30 | Latin America |
| | 4. China-Mexico Investment Funds | CIC and CDB Capital | 1.2 | Mexico |
| | 5. Africa Growing Together Funds | PBoC and IDB | 2 | Africa |
| | China-Eurasia Economic Cooperation Funds | EXIM Bank | 1 | Members of the SCO, countries in the BRI |
| 2015 | China-Africa Industrial | SAFE (80%) and EXIM Bank (20%) | 10 | Africa |
| | Capacity Cooperation Funds (CAFIC) | No information | m | The least developed countries, small countries, |
| | | | | and island countries |
| 2016 | 1. South-South Cooperation | No information | 3 The lea | The least developed countries, small countries, and island countries |
| | Assistance Funds | | | |
| | 2. China-Central and Eastern Europe EX | EXIM Bank, Hungarian Export-Import Bank | 1 | |
| | Investment Cooperation Funds (II) | | | |
| | 3. China-LAC Cooperation Funds | EXIM Bank | 10 | Latin America |
| 2017 | 1. China-Russia RMB Investment R | Russia-China Investment Funds, Suiyong | 10 | Russia, China, and BRI |
| | Cooperation Funds | Capital, Dazheng Investment Group | | |
| | Brazil-China Cooperation Funds for 15 fr | 15 from CLAI (additional to its 30), 5 from Brazil | 20 | Brazil |
| | Expansion of Production Capacity | | | |
| | 3. Silk Road Funds (II) | EXIM Bank | 14.8 | Countries along the Belt and Road routes, |
| | | | | mainly Asian countries |
| 2018 | N/A | N/A | N/A | N/A |
| 2019 | N/A | N/A | N/A | N/A |
| 2020 | N/A | N/A | N/A | N/A |
| 2021 | N/A | N/A | N/A | N/A |
| 2022 | 1. China-Africa Development Funds (CAD Funds) is found in 2007 | nd in 2007 CDB | 50.85 finish all plan size | e Africa |
| | 2. China-ASEAN Investment Cooperation Funds (II) | EXIM Bank | 1 | China and ASEAN |

Source: Author's compilation

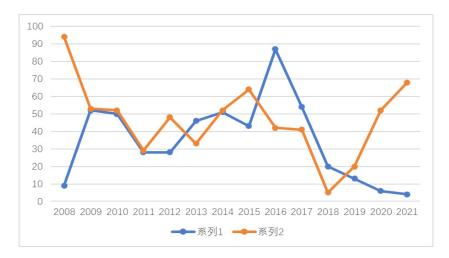


Figure 4: The relationship between China's ODF and Current Account Balance.

Source: Boston University Global Development Policy Center, CEIC, — China ODF, — China Current Account Balance (RHS) and authors' compilation.

Since the Southeast Asia countries have become major participants in China's BRI, China has emerged as the region's new leading development partner, posing challenges to the traditional development partners which include the multilateral development banks, Japan, South Korea, European countries, the US and Australia. ⁶⁷ After 2010, China's ODF began to accelerate the rate and scale of establishment, benefiting from China's 1999 "going out" strategy ⁶⁸. China has increased the development of overseas funds, particularly after President Xi announced the BRI in 2013. ⁶⁹ China's ODF records a total of 1,099 Chinese commitments to 100 nations totaling \$498 billion between 2008 and 2021. ⁷⁰ With this level of funding, China's ODF is among the world's most active providers of ODF.

China's ODF has some new characteristics. To begin with, China's ODF is massive and periodic properties. From 2008 to 2021, it already accounted for 83 percent of World Bank sovereign credit. In terms of China's ODF, the project value of Southeast Asian countries accounts for 8.3% of the total global project value, which is very large as compared to the other continents (Africa: 6.80%, Asia: 65.75%, Europe: 14.65%, North America: 0.44%, South America: 4.03%, Oceania: 0.37%). It was normal for China's ODF to invest enormous sums of money in a fund during its early stages. The funding in the second or subsequent phase was contingent on the results of the initiatives. From 2016 to 2017, the Chinese government invested substantial funds in the ODF, as shown in Table 2.

Second, from Table 2 after nearly a decade of high-level overseas development investment, China's quantity began to fall after 2020, owing to China's GDP growth decreasing in the period and the impact of the Covid-19 pandemic. Initially, China's funding was focused on infrastructural development. These initiatives necessitate lengthy investment periods, delayed results, and lengthy cycles. The third point is the Chinese government has been more selective in project funding in recent years. As shown in Figure 4, there was a correlation between China's ODF and China's current account balance from 2009 to 2018. However, after 2019, the trend came to an end. In the BRI's future development strategy, the Chinese government has recommended "small but beautiful" projects as a priority for cooperation.⁷³ It intends to construct more projects with little investment, quick results, and positive economic, social, and environmental outcomes.⁷⁴

As shown by China's ODF Database retrieved from Boston University Global Development Policy Center, Malaysia, Laos, and Cambodia received varying amounts of China's ODF from 2008 to 2021.⁷⁵ Malaysia received sizable China's ODF totaling US\$4.4 billion for just three mega projects,

namely the Second Penang Bridge, the East Coast Rail Link, and the Trans-Sabah Gas Pipeline.⁷⁶ In comparison, China's ODF in Laos and Cambodia with the total amount of US\$3.6 billion and US\$9.2 billion respectively was dispersed among many small projects in different sectors, which include transportation, energy, water and wastewater and so on.⁷⁷ Given the close relations of these countries with China, the recipient country's level of infrastructure and economic development were two important factors that influenced China's ODF. China's ODF would be relatively important and necessary in recipient countries with low levels of national infrastructure and economic development.

4.2 China's Outward Foreign Direct Investment (OFDI)

China's OFDI flow was US\$147 billion, and China's outward FDI stock was \$2,931 billion, making it the world's third-largest investor home country. After the US and the EU, China is the third-largest source of FDI inflows into ASEAN nations Between China and ASEAN, two-way investments total more than \$380 billion as of 2022. The region's well-established trade relations at both the market and institutional levels created a solid foundation for China's OFDI expansion. Uth the launch of the BRI in 2013, the Chinese government has further accelerated more OFDI. From a geo-economic point of view, China's industrial upgrading and transformation are important factors for Chinese FDI in ASEAN. From a geopolitical point of view, the Chinese government sees China's southern flank, bordering Vietnam and Laos, as a vulnerable area prone to invasion by hostile foreign troops and hence, the political stability of Indochinese Peninsula remains important to its national security.

China's national interests and development needs inform China's OFDI expansion far more than the interests of its private sector.⁸⁴ China's OFDI presents a distinct pattern that contrasts with China's outward ODF. It is more dependent on international corporations, especially state-owned corporations, rather than state-owned banks. China's OFDI is managed by the State-owned Assets Supervision and Administration Commission, which serves as its management agencies. These agencies oversee state-owned corporations through the personal appointment and removal of company executives and the development of long-term strategies under the economic climate in China and the conditions of various industries.

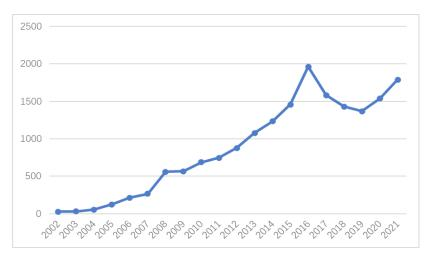


Figure 5: FDI net outflow (BoP, current US\$) - China.

Source: 2021 Statistical Bulletin of China's Outward Foreign Direct Investment and authors' compilation.

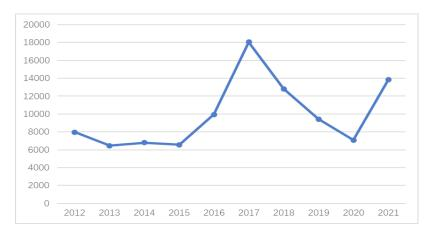


Figure 6: FDI inward flows to ASEAN from China. Source: ASEAN Secretariat and authors' compilation.

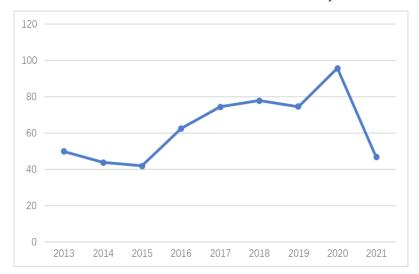


Figure 7: China's FDI net inflows in Malaysia (in million U.S dollars). Source: China Global Investment Tracker, Maybank IBG Research and authors' compilation.

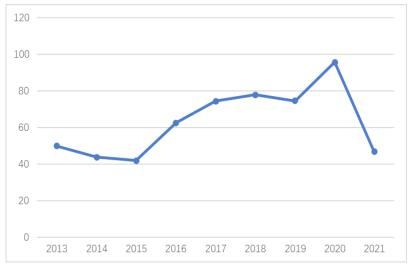


Figure 8: China's FDI net inflows in Thailand (in millions U.S dollars)
Source: China Global Investment Tracker, Maybank IBG Research and authors' compilation.

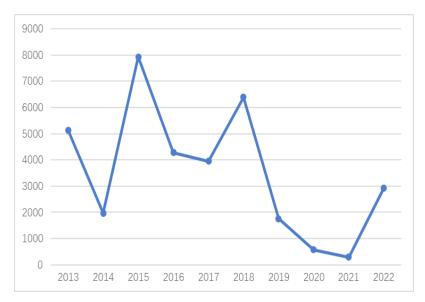


Figure 9: China's FDI net inflows in Lao (in million U.S. dollars). Source: China Global Investment Tracker, Maybank IBG Research and authors' compilation.

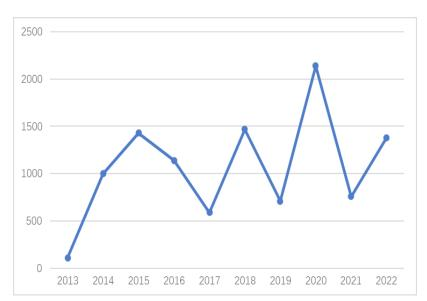


Figure 10: China's FDI net inflows in Cambodia from (in million U.S. dollars). Source: China Global Investment Tracker, Maybank IBG Research and authors' compilation.

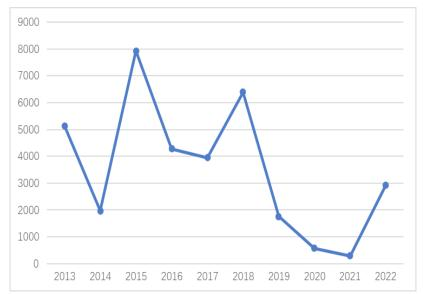


Figure 11: Chinese investment and construction contracts by Malaysia. Source: China Global Investment Tracker, Maybank IBG Research and authors' compilation.

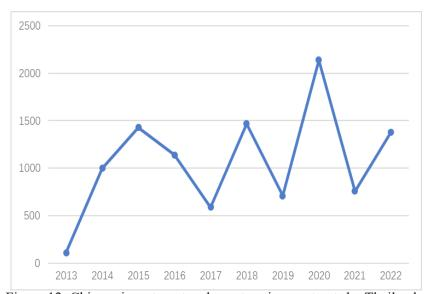


Figure 12: Chinese investment and construction contracts by Thailand. Source: China Global Investment Tracker, Maybank IBG Research and authors' compilation.

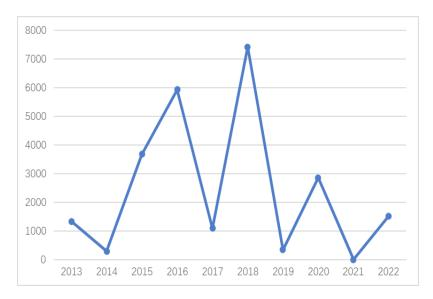


Figure 13: Chinese investment and construction contracts by Laos. Source: China Global Investment Tracker, Maybank IBG Research and authors' compilation.

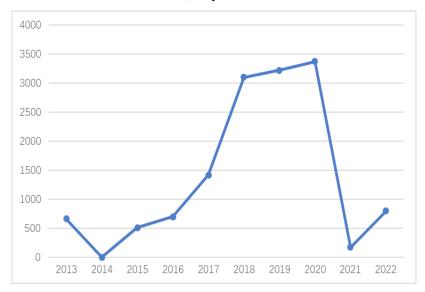


Figure 14: Chinese investment and construction contracts by Cambodia. Source: China Global Investment Tracker, Maybank IBG Research and authors' compilation.

Figure 5 indicates China's OFDI rising steadily from 2019 to 2021. China's OFDI inflows to ASEAN attained their peak in 2017, followed by a decline and a rebound in 2020, as shown in Figure 6. Most of China's OFDI comes from state-owned companies. China's OFDI volume is \$178.82 billion⁸⁵, and its foreign loan volume is \$3.7 billion in 2021⁸⁶. It demonstrates that China's OFDI is significantly more essential than China's foreign loans as financial statecraft instruments.

From Figures 7 to 10, it can be observed that despite the impact of COVID-19 and China-US strategic rivalry, China's FDI in Malaysia, Thailand, Laos, and Cambodia has increased and maintained an upward trend. When global economic growth declines significantly in 2020, China's OFDI inflows to these four nations will also decline. Figures 11 to 14 shows that Chinese investment and construction contracts in these four nations have begun to rise again. China will continue to prioritize Southeast Asia as the regional supply chain ecosystem has already been well-developed. Within the framework of the Regional Comprehensive Economic Partnership (RCEP)⁸⁷, the region's

greater economic integration with China also offers greater trade and investment opportunities.

Although Singapore remains the primary destination for China's OFDI, other ASEAN nations are catching up. This change reflects the growing appeal of Malaysia and Thailand to Chinese investors, many of whom are looking for lower-cost manufacturing choices as domestic wages and operational costs keep on rising.88 In terms of the industrial distribution of China's OFDI flow, the first target industry for investment was the manufacturing industry which received \$8.21 billion, accounting for 44% of the total.89 Multiple Chinese automakers have established manufacturing plants in countries such as Malaysia and Thailand, while also investing in local EV and automobile companies. Thailand Board of Investment claims that the Chinese EV maker will invest 6 billion baht in Thailand Plant.90 Chinese companies are not only setting up EV factories but are also recognizing the opportunity to tap into the huge consumer markets in Malaysia and Thailand. The sectors in which China's outward FDI is most concentrated in Laos are postal services, construction, transport and storage, and business and leasing services. 91 China's OFDI in Cambodia is mostly focused on infrastructure development, such as energy, but also includes roads, highways, ports, and airports. 92 The distribution of China's OFDI in the region shows that the Chinese government, faced with different political and economic conditions in host countries, adopts an approach of adapting policies to local conditions and gauging specific issues on a case-by-case basis. China's diversified investment strategy is in line with China's national strategic goals.

The upgrading and transfer of China's manufacturing industry are impacted not only by economic law⁹³ but also by Chinese policies. The "Made in China 2025" strategy states that China will advance in industrial structural upgrading, aiming for a medium-high level to transform China from a quantity manufacturer to a quality manufacturer.⁹⁴ The main objectives of China's OFDI in Malaysia and Thailand are to find lower-cost manufacturing options as domestic wages and operating costs continue to rise, as well as a large consumer market in the future. FDI by state-owned corporations are not solely determined by the performance of their enterprises, but also by the industrial conditions of the recipient countries.⁹⁵ The data shows that China's OFDI in Malaysia and Thailand remains at a higher level as compared to its OFDI in Laos and Cambodia.⁹⁶ However, China's influence through its OFDI in middle-income countries such as Malaysia and Thailand was lesser due larger FDI from other developed countries especially the US in these more developed ASEAN countries.

According to Chiang and de Micheaux, China's OFDI is a distinct sort of investment that cannot be fully explained by conventional FDI theories. The lower weight of low-income countries such as Laos and Cambodia in China's outward FDI in the region does not mean that China has less influence over them. From 2011 to 2021, China was consistently the largest source of FDI received by Laos (except in 2014 when it took second place), accounting for an average of 58% of FDI absorbed by Laos over the past 11 years. From 2011 to 2022, China was Cambodia's first provider of FDI (except 2016 and 2020 when it was the second), accounting for 42% of total investment on average. Maintaining strong economic relations with Laos and Cambodia not only serves China's economic but also political interests as explained earlier.

4.3 China's Foreign Aid

Although foreign aid is only a small part of China's ODF as noted in section 4.1 earlier, the state has a long tradition of providing foreign aid, particularly to developing countries. China is completely aware that developing nations cannot progress without funding. China insists on treating foreign aid as diplomatic assistance for developing countries to develop independently, taking care of mutual interests to promote bilateral friendly relations including economic and technological cooperation.¹⁰¹ The administrative agencies for China's foreign aid is the China International Development

Cooperation Agency (CIDCA) and Chinese governments at all levels. The management agencies of China's foreign aid are Peoples Bank of China, China's Ministry of National Defense, Chinese People's Liberation.

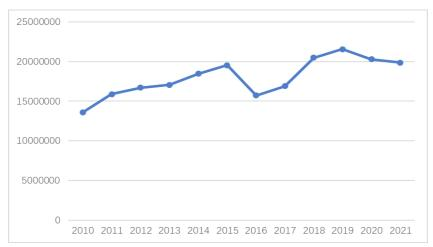


Figure 15: China Government Expenditure: Diplomacy: Aid to Foreign Countries (2010-2021, RMB¥ millions monthly).

Source: CEIC data and authors' compilation.

Table 3: Specific projects of China's foreign aid to Laos

| | | | _ | |
|------|---|--------------|--------------------|--|
| Year | The project name of the foreign aid | Total amount | Organizer | Purpose of foreign aid |
| 2013 | N/A | N/A | N/A | N/A |
| 2014 | l N/A | N/A | N/A | N/A |
| 2015 | N/A | N/A | N/A | N/A |
| 2016 | N/A | N/A | N/A | N/A |
| 2017 | 7 China upgraded and rebuilt Laos National | N/A | N/A | Media from China and Laos collaborate more closely |
| | Television Channel 3 | | | |
| 2018 | Chinese government aids Laos National Water | N/A | Chinese government | Improve hydrology and water resource monitoring, |
| | | | | forecasting, and early warning in Laos, and |
| | | | | provide decision-making and technical support |
| | | | | for flood management, drought relief, disaster |
| | | | | reduction, and holistic water resource use. |
| 2019 | 1. Comprehensive medical building of Lao | N/A | | Improve the condition of Lao hospital |
| | People's Army 103 Hospital | | | |
| | 2. Chinese People's Liberation Army Aid Laos Medical | N/A | | Medical insurance, clinical instruction, |
| | Expert Group from 2019 to 2023 | | | academic exchanges, popular science |
| | 3. China-aided Laos National Earthquake Data Center Project | N/A | | lectures, free clinic visits |
| 2020 | N/A | N/A | N/A | N/ |
| 2021 | 1. Laos Mahosok General Hospital project | N/A | Chinese government | Improving Lao's medical infrastructure, |
| | | | | particularly in Vientiane |
| | 2. Laos is one of the first countries to receive | N/A | Chinese government | Conflict with COVID-19 |
| | China's free vaccine assistance | | | |
| | | | | |

| Year | The project name of the foreign aid | Total amount | Organizer | Purpose of foreign aid |
|------|---|---------------|--------------------|---|
| 2022 | Laos has trialed 15 Chinese-aided | N/A | Chinese government | The National Seismic Monitoring Network |
| | seismic monitoring stations. | | | for Laos is essentially finished. |
| 2023 | 1. Project to Upgrade the Hospital in Laos's | ¥ 0.4 billion | Chinese government | Improving Lao's medical infrastructure |
| | Luang Prabang | | | |
| | 2. The China-assisted Vientiane City Piwa Middle | N/A | Chinese government | Promoting high-quality educational |
| | School Project in Laos is one of ten schools aided | | | development in Laos |
| | in Laos and is backed by Chinese government aid finances. | Ces. | | |

Source: Authours' compilation.

Table 4: Specific projects of China's foreign aid to Cambodia

| Year | The project name of the foreign aid | Total amount | Organizer | Purpose of foreign aid |
|---------|--|---------------|--------------------|--|
| 2013 | N/A | N/A | N/A | N/A |
| 2014 | N/A | N/A | N/A | N/A |
| 2015 | N/A | N/A | N/A | N/A |
| 2016 | N/A | N/A | N/A | N/A |
| 2017 | Since 2017, China has sunk 1,800 deep water wells | N/A | Chinese government | Improving the water supply in rural areas in Cambodia |
| | and built about 80 pounds in 16 provinces in Cambodia | | | |
| 2018 | 1. China provided Cambodia with 40 mobile clinic vehicles | N/A | N/A | Meeting the needs of general examination and |
| | equipped with medical devices | | | treatment, covering pediatrics, general surgery, |
| | | | | obstetrics, and gynecology, dentistry, ENT, X-ray, and ultrasound. |
| | 2. China provides Cambodia with equipment for mine detection | ¥ 500 million | Chinese government | To clear mines and rebuild homes in Cambodia |
| | and humanitarian aid | | | |
| 2019 | N/A | N/A | N/A | N/A |
| 2020 | Seven Chinese medical exports and anti-epidemic medical supplies | N/A | Chinese government | |
| 2021 | Cambodia receives China's free vaccine assistance | \$2.9 billion | Chinese government | To conflict with COVID-19 |
| 2022 | 1. Chinese Government Aid Cambodia Cosma China-Cambodia | lia N/A | Chinese government | To provide Cambodia with better medical services. |
| | Friendship Hospital | | | |
| | 2. China provides materials to Cambodia's King's Task Force | N/A | Chinese government | The king's task force constructs rural roads, |
| | | | | water conservation facilities, and other |
| | | | | livelihood and poverty alleviation projects |
| | | | | around Cambodia. |
| Source: | Source: Authours' compilation. | | | |

As noted in 2021 White Paper of China International Development Cooperation Agency, China has steadily increased the scale and scope of its foreign aid. Between 2013 and 2018, the total amount of China's foreign aid was 270.2 billion yuan, of which 47.30% was free aid mainly used to help other developing countries build small and medium-sized social welfare projects and implement human resources development cooperation, technical cooperation, material assistance, South-South cooperation assistance funds and emergency humanitarian assistance projects, 4.18% were interest-free loans mainly to help other developing countries build social public facilities and livelihood projects, and 48.52% were preferential foreign aid loans to help other developing countries build production-oriented projects and large and medium-sized infrastructure with economic and social benefits, and to provide complete sets of equipment, mechanical and electrical products, technical services and other materials. However, figure 15 illustrates that China's foreign aid gradually fell from 2019 to 2021. In 2021, it reached 3.08 billion.

China's foreign aid in different Southeast Asian countries shows distinct characteristics. In Malaysia and Thailand, China's foreign aid focuses on the natural disasters and humanitarian crises. ¹⁰² In contrast, less developed countries such as Laos and Cambodia received more China's foreign aid to improve infrastructure, health, education, and people's livelihoods. ¹⁰³ According to Table 3 and 4, China's foreign aid to Laos focuses on holistic use of water resources, health system, national seismic monitoring network, promotion of quality education development. As for Cambodia, China's foreign aid concentrates on health care, water conservation, water supply, rural roads and the mine clearance.

4.4 China's RMB Internationalization

Given China's rising economy and financial strengths, RMB internationalization is both inevitable and necessary. Ohina has significant economic and financial clout as the world's second-largest economy, the main trading partner with many countries, and a major creditor for a large part of the Global South, with its outward FDI ranked third in the world. While the PBC plans and monitors China's RMB internationalization, the administrative agencies for China's RMB internationalization are state-owned banks. The purpose of China's RMB internationalization is to provide various benefits, including expanding the usage of RMB, which will increase trade efficiency, save transaction costs, reduce exchange rate risks in trade, obtain international seigniorage, and enhance China's global reputation and clout. The increased use of financial sanctions as weapons by the US and its allies after the Russian-Ukraine crisis in 2022 provided further push for RMB internationalization as an alternative currency for international payments and hence, reducing the potential adverse impact of Western financial weaponisation.

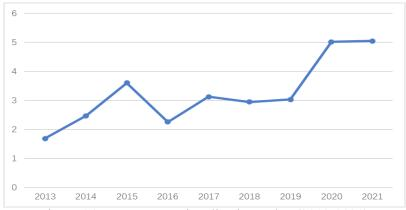


Figure 16: RMB Internationalization Index (2013-2021).

Source: International Monetary Institute and author's compilation.

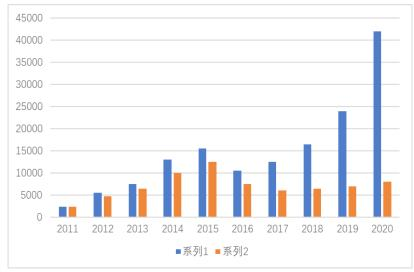


Figure 17: Cross-border RMB receipts and payments in ASEAN countries from 2011 to 2021 (green one is current account, blue is capital account).

Source: "2022 Report on use of RMB in ASEAN countries" and Peoples Bank of China, billion RMB, — Capital Account, — Current Account) and authors' compilation.

The RMB's proportion of worldwide payments increased to 3.71% in September 2023, ranking fifth, according to figures from the Society for Worldwide Interbank Financial Telecommunication (SWIFT). 107 According to IMF data, the volume of RMB reserves held by global central banks as of the end of 2022 was \$298.4 billion, accounting for 2.69% and ranking fifth among major reserve currencies. 108 From 2013 to 2021, Figure 16 demonstrates increasing RMB internationalization trend. From 2015 to 2019, it was relatively stable, but after 2019, a trend of accelerated expansion emerged. RMB internationalization has progressed very rapidly in ASEAN countries. In 2011, cross-border RMB receipts and payments between China and ASEAN amounted to approximately 200 billion yuan; by 2021, the amount reached approximately 4.8 trillion yuan. Cross-border RMB receipts and payments between China and ASEAN have increased by a factor of 24 in ten years.

Table 5: RMB Internationalization in Malaysia, Thailand, Laos, and Cambodia (2009-2003)

| Time | | Country | 7 | |
|------|---|---|------|----------|
| | Malaysia | Thailand | Laos | Cambodia |
| 2009 | Bilateral Currency Swap Arrangement Agreement (Valid for three years) CNY80 billion/ RM40 billion | N/A | N/A | N/A |
| 2010 | N/A | N/A | N/A | N/A |
| 2011 | N/A | Bilateral Currency Swap Arrangement Agreement (Valid for three years) CNY180 billion/ RM90 billion | N/A | N/A |
| 2012 | Bilateral Currency Swap Arrangement Agreement (Valid for three years) CNY180 billion/ RM90 billion | N/A | N/A | N/A |
| 2013 | N/A | N/A | N/A | N/A |
| 2014 | N/A | Bilateral Currency Swap Arrangement Agreement (Valid for three years) 70 billion yuan/370 billion baht | N/A | N/A |

| | | 8 | | |
|--------------|--|--|--|---|
| 2015 | Bilateral Currency Swap Arrangement Agreemen (Valid for three years) billion/ RM90 billion | Ltd. as RMB Clearing Ban Thailand | Co., k in | N/A |
| 2016 2017 | N/A N/A | N/A Bilateral Currency Swap | N/A N/A | N/A N/A |
| | 17/1 | Arrangement Agreement (Valid for three years) 70 billion yuan/370 billion bal | | 19/11 |
| 2018 | Bilateral Currency Swap Arrangement Agreement (Valid for three years) CNY180 billion/ RM110 billion | N/A | N/A | N/A |
| 2019 | N/A | N/A | N/A | |
| 2020 | N/A | Bilateral Currency Swap Arrangement Agreement (Valid for five years) 70 billion yuan/370 billion baht | Bilateral Currency Swap Arrangement Agreement 60 billion yuan/7.6 trillio Lao Kip Bilateral local currency cooperation agreement | В |
| 2021 | Bilateral Currency Swap Arrangement Agreement (Valid for three years) CNY80 billion/RM40 billion | N/A | N/A | Bilateral Local Currency Cooperation Agreement |
| 2022 | N/A Vientiane Branch as RMB Clearing Bank in Laos | N/A | The Industrial and Commo Bank of China Co., Ltd. | ercial N/A |
| 2023 | Prime Minister Anwar's proposal for the Asian Monetary Fund to President Xi Jinping. | Thailand's central bank and China's central bank discuss support for local currency Settlement | N/A | The National Bank of Cambodia is looking to join the CIPS |

Source: International Monetary Institute and authours' compilation.

ASEAN is an optimal initial target for RMB internationalization. The rapid and deepening regional trade and financial integration following the RCEP and Chiang Mai Initiative Multilateralization Agreement (CMIM) led to the increase in local currency usage although the US dollar remain dominant in cross-border transactions. ¹⁰⁹ By the end of 2021, The China-ASEAN bilateral local currency swap agreements exceed 800 billion yuan. ¹¹⁰ In 2022, China-ASEAN current account and direct investment cross-border RMB revenues and payments expanded 60.7% and 13.4%. ¹¹¹ In addition, another contributing factor is the growing ASEAN RMB cross-border clearance network. The second-generation RMB cross-border payment information management system is operational, and Singapore, Malaysia, Thailand, and the Philippines are building RMB clearing banks. ¹¹² The bilateral currency swap agreement and RMB offshore clearing banks contributed to the alleviation of offshore RMB shortages and benefited RMB internationalization. ¹¹³

4.5 Digital Yuan, Finance and Payment

Science and technology has been regarded by the China authorities as essential to economic growth. As such, various initiatives were taken to develop the country's science and technology infrastructures, which include digital yuan, finance and payment for further development of the financial system. The Chinese government encourages the development and application of financial technologies such as e-commerce, digital payment, blockchain technology, artificial intelligence and big data analytics. The purpose is to improve the effectiveness of financial services, reduce costs and promote financial cooperation. Management agencies for digital yuan, finance and payment are the China Securities Regulatory Commission, the State Administration of Financial Supervision and Administration, PBC.

State-owned banks are the administrative agents of digital yuan, finance and payment.

Digital Yuan, Finance and Payment can include three main things, namely the use of QR code, Cross-Border Interbank Payment System, Chinese digital currency. In 2021, UnionPay International established a partnership with Bangkok Bank, Thailand's largest bank, to offer UnionPay QR codes in the latter's mobile banking and electronic wallet, BeWallet.¹¹⁵ In 2023, UnionPay International, a subsidiary of China UnionPay, and the Central Bank of Cambodia signed a memorandum of cooperation in Phnom Penh to promote cross-border QR code business interconnection and two-way service for Chinese and Cambodian mobile payment needs.¹¹⁶ In 2023, UnionPay International and the Lao National Payment Network signed an agreement of understanding. To improve the cross-border mobile payment experience of citizens of China and Laos, the two parties agreed to promote the Lao national unified QR code standard LaoQR, which is compatible with the UnionPay QR code standard. On the same day, Malaysia's money transfer network Payments Network announced that all its QR code accepting merchants have been converted to UnionPay. Visitors to Malaysia can use the UnionPay app to pay at millions of local retailers by scanning QR codes.¹¹⁷

China has established financial infrastructure for RMB cross-border payments, known as the Cross-Border Interbank Payment System (CIPS), similar to the US Clearing House Interbank Payment System (CHIPS). It has the potential to reduce the role of offshore clearing banks; 118 additionally, in the future, it will be able to bypass SWIFT and clear and settle cross-border RMB directly. The CIPS (Phase I) system was launched in 2015, while the CIPS Phase II was launched and validated in 2018.¹¹⁹ Thus far, CIPS membership remains limited, with 139 direct participants, and 1345 indirect participants. 120 CIPS, compared to offshore clearing banks, is open to all foreign financial institutions, regardless of jurisdiction, and participants have direct access to China's domestic Large Payment Settlement System for RMB transactions. 121 The Vientiane Branch of the Industrial and Commercial Bank of China became the only commercial bank to directly connect to China's RMB cross-border payment system's CIPS clearing network in 2021. 122 The National Bank of Cambodia (NBC) is considering joining the CIPS to increase international payment options, boost trade, investment, and tourism between the two countries through yuan-denominated transactions, and simplify Chinese currency management in Cambodia's international reserves.¹²³ Industrial and Commercial Bank of China (Thai), Bank Of China (Malaysia), Industrial and Commercial Bank of China (Malaysia) are also direct participants with CIPS. 124

In 2017, the Chinese government initiated a research and development project with legal digital currency (e-CNY). As of June 30, 2021, there were about 1.32 million digital RMB pilot scenarios in living payment, catering, transit, retail and consuming, government services, and other industries. Over 20.87 million personal and 3.51 million public wallets were opened, with over 70.75 million transactions and 34.5 billion yuan in transactions. ¹²⁵ China expanded the scope of digital RMB usage in the Mohan-Boten Economic Cooperation Zone in Laos in 2022. ¹²⁶ The multilateral central bank digital currency bridge project (Project mBridge) initiated by the Bank of Thailand and the PBC had also made positive progress. ¹²⁷ On the other hand, the digital currency of Cambodia evolved extremely rapidly. ¹²⁸ The central bank of Malaysia has major plan of developing digital currencies. ¹²⁹Apart from facilitating the RMB internationalization in Malaysia, Thailand, Laos, and Cambodia, digital yuan, finance and payment also provides a better platform and policy support for Chinese enterprises to compete internationally, and continuously expands and deepens political and economic cooperation with other countries.

5. Comparison of the Deployment of China's financial statecraft in Southeast Asia

From the comparison of the various financial statecraft instruments with respect to objectives, patterns and agencies involved in four selected Southeast Asian countries as summarised in Table 6, China has made use of various financial statecraft to serve its economic and political interests. China's financial statecraft in the region under the Xi Jinping administration has been primarily influenced by Chinese leadership and government bureaucracy, and to some extent domestic economic lobbies. The domestic institutional financial reform since Xi's third term has reinforced central government leadership and control. However, it is a two-level game involving the interaction of domestic and international forces that have influenced China's deployment of various financial statecraft instruments in different Southeast Asian countries.

While the deployment of financial statecraft was accelerated since the launch of the BRI, an important external factor was the recipient countries with their diverse economic and political development. There was no one-size-fits-all deployment as the countries' diversity required different deployment of financial statecraft by China to deal with different interests and concerns. Although China's funding was made attractive as it did impose strict austerity measures on recipient countries like the IMF loans, the PRC government adapted policies to local conditions and gauged specific issues on a case-by-case basis in line with China's national strategic goals. Southeast Asian countries' different levels of economic dependency on China may constrain their foreign policy options and influence their strategic manoeuvrability in various ways. 130

Another important external factor was the changing geopolitical environment. The increased use of financial sanctions as weapons by the US and its allies after the Russian-Ukraine crisis in 2022 pushed China to accelerate RMB internationalization as an alternative currency for international payments to hedge against the risk of Western weaponisation of finance. Building on the growing regional economic and financial integration as well as the international platforms such as BRIC Plus (i.e. the expansion of the BRIC group), China has actively boosted its long-standing bid to internationalise the RMB and cut its dependence on the US dollar by expanding the use of CIPS and e-CNY in both domestic and overseas transactions.

Table 6: The Pattern of the instruments of China's Financial statecraft in Malaysia, Thailand, Laos, and Cambodia

| China's financial | Management | Administrative | | Purpos | Purpose and Usage | |
|------------------------|--------------------|--|--|-------------------------|---------------------------|--|
| statecraft instruments | | Agencies | Malaysia | Thailand | Laos | Cambodia |
| China's overseas | 1. MoF | 1. CDB | Making effective | No data | Promoting infrastructure | Promoting infrastructure |
| development finance | 2. SASAC | 2. EXIM Bank | use of China's | | construction in Laos | construction in Cambodia |
| | 3. PBC | 3. CIC | infrastructure | | | |
| | | 4. PBC | capacities | | | |
| | | 5. SAFE | | | | |
| China's foreign | SASAC | State-owned corporations | 15 The transformation | The transformation | For geopolitical motives | For geopolitical motives |
| direct investment | | | and upgrading of | and upgrading of | increased FDI would | increased FDI would |
| | | | China's manufacturing | g China's manufacturing | ng strengthen connections | strengthen connections |
| | | | Industry | industry | with Laos | with Cambodia |
| China's foreign aid | 1. CIDCA | 1. PBC | China assists with | China assists with | Improving the livelihoods | Improving the livelihoods |
| *** | . Chinese governme | 2. Chinese governments 2. China's Ministry | humanitarian | humanitarian | of the Laos people, | of the Cambodia people, |
| | at all levels | of National Defense | crises and natural | crises and natural | including health, | including health, |
| | | 3. Chinese People's | disasters in Malaysia | disasters in Thaialnd | education and rural | education and rural |
| | | Liberation Army | | | development | development |
| RMB | PBC | 1. PBC | Promoting | Promoting | 1. Promoting investment | 1. Promoting investment |
| Internationalization | | 2.Sated-owned banks | investment and | investment and | and trade | and trade |
| | | | trade | trade | 2. More positive compared | More positive compared |
| Digital Yuan | 1. CSRC | 1. PBC 1. P | 1. Promoting investment 1. | 1. Promoting investment | 1. Promoting investment | 1. Promoting investment |
| Finance and | 2. NAFR | 2. Stated-owned | and trade | investment and trade | investment and trade | investment and trade |
| Payment | 3. PBC | banks 2. T | There is competition | | 2. More positive compared | 2. More positive compared |

Source: Authours' compilation

6. Conclusion

As discussed in the article, the re-election of China's leader Xi Jinping has enabled the continuance of his administration's foreign policy for over a decade. President Xi's administration's foreign policy toward Southeast Asian countries focuses on strengthening partnerships with neighboring countries and actively promoting the BRI. Further regional economic and financial integration arising from RCEP and multilateralisation of the CMI has offered more trade and investment opportunities for the PRC and Southeast Asia. China's priority for Southeast Asian countries has not diminished but strengthened. They are strategic economic and political partners as the region has a well-developed supply chain ecosystem and greater economic integration with China within the RCEP framework. Although facing heightened competition from traditional development partners (which include the multilateral development banks, Japan, South Korea, European countries, the United States, and Australia, China has emerged as Southeast Asia's leading development partner. China's financial statecraft in the region under the Xi Jinping administration has been primarily influenced by Chinese leadership, government bureaucracy and to some extent, the domestic economic lobbies, However, it was a two-level game involving the interaction of domestic and international forces that have influenced China's deployment of various financial statecraft instruments in different Southeast Asian countries. The political and economic diversity of the recipient countries ensured no one-size-fits-all deployment of financial statecraft by China to deal with different interests and concerns. Not to mention the changing geopolitical environment, which compelled China to accelerate the internationalisation of the RMB by expanding the use of CIPS and e-CNY in both domestic and overseas transactio

Notes

- ¹Chellaney, B. 2017. "China's Debt-Trap Diplomacy. Project Syndicate," Accessed June 1, 2023. https://www.project-syndicate.org/commentary/china-one-belt-one-road-loans-debt-by-brahma-chellaney-2017-01
- ² Singh, A., "The myth of 'debt-trap diplomacy' and realities of Chinese development finance," *Third World Quarterly* 42, no. 2, 2020, 239-253.
- ³ Dayant, A., Stanhope, G., and Rajah, R. 2023. *Southeast Asia Aid Map Key Findings Report*. Lowy Institute. Accessed January 28, 2024. https://www.lowyinstitute.org/publications/southeast-asia-aid-map-key-findings-report.
- ⁴Lim, G., Li, C. and Ji, X, "Chinese financial statecraft in Southeast Asia: an analysis of China's infrastructure provision in Malaysia," *The Pacific Review* 35, no. 4, 2021, 1-29.
- ⁵ Steil, B. and Litan, R.E. 2006. "What Is Financial Statecraft?" *Financial Statecraft: The Role of Financial Markets in American Foreign Policy*, Yale University Press, 2006, 1-8. Accessed 1 Sept. 2023. http://www.jstor.org/stable/j.ctt1npz66.4.
- ⁶ People's Daily. 2022. "The fundamental principles for China's financial development in the new era (in-depth study and implementation of Xi Jinping Thought on Socialism with Chinese Characteristics for a New Era)," Accessed June 1, 2023. http://opinion.people.com.cn/n1/2022/0623/c1003-32453800.html.
- ⁷ For the latter, see for example Chin, K.F., "Malaysia's Perception and Strategy toward China's BRI Expansion: Continuity or Change?" The Chinese Economy, 2021, 1-11; Tung, N.C. 2023. "Chinese Economic Statecraft in Southeast Asia and Its Uneven Impact in Laos and Cambodia," Issues & Studies 59, no.4:2350011; and Liu, H. and Lim, G. 2020. "The political economy of a rising China in Southeast Asia: Malaysia's response to the Belt and Road Initiative." In *China's New Global Strategy: The Belt and Road Initiative (BRI) and Asian Infrastructure Investment Bank (AIIB)*, Volume I. edited by Suisheng Zhao, Routledge.
- ⁸ Kastner, S.L. and Pearson, M.P, "Exploring the parameters of China's economic influence," *Studies in Comparative International Development* 56, 2021, 18-44.

- ⁹ Zhang, X.T. and James, K, "From wealth to power: China's new economic statecraft," *The Washington Quarterly* 40, no.1, 2017, 185-203.
- ¹⁰ Lim, D.J. and Mukherjee, R, "What money can't buy: the security externalities of Chinese economic statecraft in post-war Sri Lanka," *Asian Security* 15. no.2, 2019, 73-92.
- ¹¹Chheang, V, "China's economic statecraft in Southeast Asia," *ISEAS Perspective* 48, 2018.
- ¹² Gong, X, "The Belt and Road Initiative and China's influence in Southeast Asia," *The Pacific Review* 32, no.4, 2019, 635-665.
- ¹³ Soong, J.J, "The political economy of China's rising role in regional international organizations: are there strategies and policies of the Chinese way considered and applied?" *The Chinese Economy* 55, no.4, 2020, 243-254.
- ¹⁴ Macikenaite, V, "China's economic statecraft: the use of economic power in an interdependent world," *Journal of Contemporary East Asia Studies* 9, no.2, 2020, 108-126.
- ¹⁵ Katada, S.N., Roberts, C. and Armijo, L. E, "The varieties of collective financial statecraft: the BRICS and China," *Political Science Quarterly* 132, no.3, 2017, 403-433.
- ¹⁶ Zhao, H, "China-Japan competes for infrastructure investment in Southeast Asia: geopolitical rivalry or healthy competition?" *Journal of Contemporary China* 28, no.118, 2018, 1-17.
- ¹⁷ Huang, P.C.C, "A new integrative vision: China's Belt-Road initiative and its Asian Infrastructure Investment Bank," *Modern China* 46, no.5, 2020, 463-489.
- ¹⁸ Xu, X.H, "Policy and institutional reforms of China's economic aid: motives and implications," *Economic and Political Studies* 8, no.3, 2020, 1-22.
- ¹⁹ Trinidad, D.D, "Institutional mismatch and Chinese aid in the Philippines: challenges and implications," *Asian Perspective* 40, no.2, 2016, 299-328.
- ²⁰ Rabe, W. and Kostka, G, "China's growing digital reach: explaining citizens' high approval rates of fintech investments in Southeast Asia," *Review of International Political Economy* 30, no. 3, 2023, 1098-1124.
- ²¹Mulakala, A, "The Fourth Industrial Revolution and the Future of Work: Implications for Asian Development Cooperation," KDI School of Public Policy and Management and The Asia Foundation, 2002.
- ²²Wu, S and Pan, Q.Z, "Financial cooperative potential between China and belt and road countries," *Emerging Markets Finance and Trade*, 2018, 1-16.
- ²³ Lim, G., Li, C. and Ji, X, "Chinese financial statecraft in Southeast Asia: an analysis of China's infrastructure provision in Malaysia," *The Pacific Review* 35, no. 4, 2022, 647-675.
- ²⁴ Wang, Z.H, "China's exchange rate policy making international pressures meet domestic politics," *Asian Studies Review* 2017, 41, no. 1, 2017, 20-39.
- ²⁵ Ministry of Foreign Affairs of the People's Republic of China. "Xi Jinping Thought on Diplomacy sets the standard for major-country diplomacy with Chinese characteristics in the new era," Accessed September 1, 2023. https://www.mfa.gov.cn/web/ziliao 674904/zyjh 674906/202112/t20211229 10476768.shtml.
- ²⁶ Xinhua News. 2017. "Belt and Road" incorporated into CPC Constitution. Accessed December 20, 2023. http://www.xinhuanet.com/english/2017-10/24/c_136702025.htm.
- ²⁷ Xinhua News. 2023. Understanding Xi's quotes on building a community with a shared future for mankind. Accessed December 20, 2023. https://english.news.cn/20230323/6d411c2465664137a7ad8e45ac0de8da/c.html
- ²⁸ The Communist Party of China (CPC). Accessed May 31, 2023. https://www.12371.cn/.
- ²⁹ The China Securities Regulatory Commission (CSRC). Accessed June 1, 2023. http://www.csrc.gov.cn/.
- ³⁰ State Administration of Financial Supervision and Administration. Accessed June 16, 2023. http://www.cbirc.gov.cn/cn/view/pages/index/index.html?from=screen.
- ³¹ Ministry of Finance the People's Republic of China. Accessed June 1, 2023. http://www.mof.gov.cn/en/.
- ³² the National Development and Reform Commission (NDRC). Accessed June 1, 2023. https://www.ndrc.gov. cn/.

- ³³ State-owned Assets Supervision and Administration of the State. Accessed June 16, 2023. http://www.sasac.gov.cn/.
- ³⁴ The People's Bank of China (PBC). Accessed June 1, 2023. http://www.pbc.gov.cn/goutongjiaoliu////index. html.
- ³⁵ Wutongshu Investment Platform Co., Ltd. Accessed June 1, 2023. https://bj.gsxt.gov.cn/%7B1A348ED52BD CA8A3ECB7F10649D623DD86FE9FD0275FC041F2A9D17623783E46D958E215747FF40A018AEBADC C3B424C9E74FBB55396D80AC7024C1C707C70EE707CCB0E727EB25408C50CC0005000CC1049AC65 8C6585D2AB4B826B8BD237F1D060EFB5C2EB7F867924107F9B69F939FC3C2F1909B107109FCB39A9 69A049A049A-1685588761570%7D.
- ³⁶ The Export-Import Bank of China (CEXIM). Accessed June 1, 2023. http://english.eximbank.gov.cn/.
- ³⁷ Ministry of Finance the People's Republic of China. Accessed June 1, 2023. http://www.mof.gov.cn/en/.
- ³⁸ China Development Bank's (CDB). Accessed June 1, 2023. https://www.cdb.com.cn/English/.
- ³⁹ Central Huijin Investment Company Limited. Accessed June 1, 2023. http://www.huijin-inv.cn/en/.
- ⁴⁰ China Investment Corporation (CIC). Accessed June 1, 2023. http://www.china-inv.cn/en/.
- ⁴¹ The State-owned Assets Supervision and Administration Commission (SASAC). Accessed June 1, 2023. http://en.sasac.gov.cn/.
- ⁴² Agricultural Development Bank of China (ADBC). Accessed June 1, 2023. http://www.adbc.com.cn/en/.
- ⁴³ People's Daily. 2010. "Hong Kong took a big step towards becoming an offshore RMB center in 2010. Why RMB bonds are so popular in Hong Kong," Accessed June 1, 2023. https://global.chinadaily.com.cn/dfpd/2012dflianghui/2010- 12/20/content 14253138.htm.
- ⁴⁴ Ministry of Commerce of the People's Republic of China, Department of Foreign Assistance. 2014. White Paper on China's Foreign Aid (2014). Accessed June 1, 2023. http://yws.mofcom.gov.cn/article/m/policies/201412/20141200822172.shtml.
- ⁴⁵ Development Reimagined & Oxford China Africa Consultancy. 2019. "Analysis report on China's debt relief," Accessed December 31, 2023. https://developmentreimagined.com/wp-content/uploads/2019/04/chinese-version-china-debt-cancellation-ocac-di-17th-april-1.pdf Reuters. 2023. "China's debt relief to poor countries slows amid continuing appeals for support," Accessed July 3, 2023. https://www.reuters.com/world/china/chinas-debt-relief-poor-countries-slows-amid-continuing-appeals-support-2023-06-29/.
- ⁴⁶ Ministry of Commerce of the People's Republic of China, Department of Foreign Assistance.
- 2014. "White Paper on China's Foreign Aid, 2014," Accessed June 1, 2023. http://yws.mofcom.gov.cn/article/m/policies/201412/20141200822172.shtml.
- ⁴⁷The China International Development Cooperation Agency (CIDCA). Accessed June 1, 2023. http://en.cidca.gov.cn/.
- ⁴⁸ Ministry of Commerce of the People's Republic of China, National Bureau of Statistics and State Administration of Foreign Exchange. 2021. "2021 Statistical Bulletin of China's Outward Foreign Direct Investment," Accessed July 1, 2023. http://images.mofcom.gov.cn/fec/202211/20221118091910924.pdf.
 ⁴⁹ Ibid.
- ⁵⁰ China Investment Corporation (CIC). Accessed June 1, 2023. https://bj.gsxt.gov.cn/%7BD8074CE6E9EF6 A902E8433358BE5E1EE44CD5DE3E56C0272393F309A1345E14BFC751B6B2026B64C3639C3B9299E0 E08807F5C47398691A51A3905318E2FB24FB2DDB2DDB2F49B667145036CC1D0BFA85CA1B68A2713 7CD17C137C137C137C137C137C13E04FDF9AF2C44FA9490B2050AB46C916C91FE3CAC562CBC353 18F57AA5738573857-1685590894159%7D.
- ⁵¹ Qichacha. 2015. Yunnan Provincial Committee of the Chinese People's Political Consultative Conference held an entrepreneur forum in Kunming yesterday. Members suggested: Accelerate the construction of a financial center for South Asia and Southeast Asia," Accessed June 1, 2023. http://news.qcc.com/postnews/c04806f7dd30cd2b0913230a75608cfc.html.

- ⁵²The General Office of the People's Government of Yunnan Province issued a circular on five implementation plans for strengthening the financial innovation capacity of financial service centers in South Asia and Southeast Asia. Accessed August 31, 2023. https://www.yn.gov.cn/zwgk/zfxxgkpt/fdzdgknr/zcwj/zfxxgkptyzbf/201611/t20161104 144247.html.
- ⁵³ The White House. 2017. "President Donald J. Trump at the United Nations General Assembly: Outlining an America First Foreign Policy," Accessed August 31, 2023. https://trumpwhitehouse.archives.gov/briefings-statements/president-donald-j-trump-united-nations-general-assembly-outlining-america-first-foreign-policy/.
- ⁵⁴ Android Authority. 2023. "The HUAWEI ban explained: A complete timeline and everything you need to know," Accessed December 31, 2023. https://www.androidauthority.com/huawei-google-android-ban-988382/.
- ⁵⁵ Reuters. 2022. "U.S. bans new Huawei, ZTE equipment sales, citing national security risk," December 1. Accessed December 31, 2023. https://www.reuters.com/business/media-telecom/us-fcc-bans-equipment-sales-imports-zte-huawei-over-national-security-risk-2022-11-25/.
- ⁵⁶ The White House. 2023. "Memorandum on the Delegation of Certain Functions and Authorities Under the Uyghur Human Rights Policy Act of 2020 and Public Law 117-78," Accessed December 31. https://whitehouse. gov/briefing-room/presidential-actions/2023/12/07/memorandum-on-the-delegation-of-certain-functions-and-authorities-under-the-uyghur-human-rights-policy-act-of-2020-and-public-law-117-78/.
- ⁵⁷ The White House. 2020. "The President's Executive Order on Hong Kong Normalization," July 14. Accessed December 31, 2023. https://www.state.gov/hong-kong-autonomy-act-report-to-congress/.
- ⁵⁸ The White House. 2022. "Indo-pacific Strategy of the United States," Accessed December 31, 2023. https://www.whitehouse.gov/wp-content/uploads/2022/02/U.S.-Indo-Pacific-Strategy.pdf.
- ⁵⁹ The White House. 2022. "Fact Sheet: In Asia, President Biden and a Dozen Indo-Pacific Partners Launch the Indo-Pacific Economic Framework for Prosperity," Accessed December 31, 2023. https://www.whitehouse.gov/briefing-room/statements-releases/2022/05/23/fact-heet-in-asia-president-biden-and-a-dozen-indo-pacific-partners-launch-the-indo-pacific-economic-framework-for-prosperity/.
- ⁶⁰ The White House. 2022. "Fact Sheet: Chips and Science Act Will Lower Costs, Create Jobs, Strengthen Supply Chains, and Counter China," Accessed December 31, 2023. https://www.whitehouse.gov/briefing-room/statements-releases/2022/08/09/fact-sheet-chips-and-science-act-will-lower-costs-create-jobs-strengthen-supply-chains-and-counter-china/.
- ⁶¹ The White House. 2022. "Notice on the Continuation of The National Emergency with Respect to Export Control Regulations," Accessed December 31, 2023. https://www.whitehouse.gov/briefing-room/presidential-actions/2022/08/04/notice-on-the-continuation-of-the-national-emergency-with-respect-to-export-control-regulations-2/.
- ⁶² Senate Committee on Foreign Relations. 2022. "Taiwan Policy Act of 2022," Accessed December 31, 2023. https://www.foreign.senate.gov/imo/media/doc/SBS%20Taiwan%20Policy%20Act%20FINAL%20(1).pdf# :~:text=The%20Taiwan%20Policy%20Act%20of%202022%20creates%20a%20new%20initiative,bolster%20 support%20for%20Taiwan's%20democratic.
- ⁶³ Wen, S. 2023. "Expanding global use of CIPS, e-CNY the best way to resist US' sanctioning", Global Times. Accessed January 20, 2023. https://www.globaltimes.cn/page/202305/1290672.shtml.
- ⁶⁴People's Bank of China. 2021. Progress of Research & Development of E-CNY in China. Accessed December 31, 2023. http://www.pbc.gov.cn/en/3688110/3688172/4157443/4293696/2021071614584691871.pdf.
- ⁶⁵ United Nations Development Programme (UNDP). 2021. Report. China's oversea development finance: review of flows and definitions, and potential support for SDG attainment in partner countries. Accessed January 26, 2024. https://www.undp.org/china/publications/chinas-overseas-development-finance-review-flows-and-definitions-and-potential-support-sdg-attainment-partner-countries.

- ⁶⁷ Dayant, A., Stanhope, G., and Rajah, R. 2023. Southeast Asia Aid Map Key Findings Report. Lowy Institute. Accessed January 28, 2024. https://www.lowyinstitute.org/publications/southeast-asia-aid-map-key-findings-report.
- ⁶⁸ China Daily. 2022. "Full text of Jiang Zemin's Report at 16th Party Congress," Accessed December 20, 2023. https://language.chinadaily.com.cn/news/2013-11/26/content_17132209.htm.
- ⁶⁹ Maybank. 2023. ASEAN X Macro China's Belt & Road: "Small but Beautiful". Accessed December 20, 2023. March 17. https://www.maybank.com/iwov-resources/mibg/files/2023/China_Belt_and_Road_March 2023.pdf.
- ⁷⁰Global Development Policy Center. 2023. "'Small is Beautiful': A New Era in China's Overseas Development Finance?" 19, January. Accessed January 20, 2024.
- https://www.bu.edu/gdp/2023/01/19/small-is-beautiful-a-new-era-in-chinas-overseas-development-finance/scales and the state of the sta
- ⁷¹ Global Development Policy Center, "'Small is Beautiful'A New Era in China's Overseas, 2023. Development Finance?" Global China Initiative. Accessed January 20, 2024. https://www.bu.edu/gdp/files/2023/01/GCI_PB 017 CODF EN FIN.pdf.
- ⁷² Global Development Policy Center. China's Overseas Development Finance Database. Accessed January 20, 2024. https://www.bu.edu/gdp/chinas-overseas-development-finance/.
- ⁷³ Xinhua News. 2023. "The vision and actions to unswervingly promote the high-quality development of the "Belt and Road" and deepen and solidify it the development prospects of the "Belt and Road" in the next ten years," Accessed December 30, 2023. http://www.news.cn/world/2023-11/24/c_1129991247.htm.

 ⁷⁴ Ibid.
- ⁷⁵There is no data on Thailand. Boston University Global Development Policy Center. (2023) China's Overseas Development Finance Database. Accessed January 20, 2024. https://www.bu.edu/gdp/chinas-overseas-
- 76 Ibid.

development-finance/.

- 77 Ibid.
- ⁷⁸ United Nations Conference on Trade and Development. 2022. "World Investment Report 2023," Accessed December 27, 2023. https://unctad.org/system/files/official-document/wir2023 en.pdf.
- ⁷⁹ASEAN Briefing. 2023. "The Rise of Chinese Capital: Impact on ASEAN's Manufacturing Landscape," November, 21. Accessed January 20, 2024. https://www.aseanbriefing.com/news/the-rise-of-chinese-capital-impact-on-aseans-manufacturing-landscape/.
- 80 Ibid.
- ⁸¹ Chiang, M.-H., & de Micheaux, E. L, "China's outward foreign direct investment in Southeast Asia: Analyzing the Chinese state's strategies and potential influence," *Thunderbird International Business Review* 64, no. 6, 2022, 581-593.
- 82 Ibid
- ⁸³ Storey, I, "Laos and China: new opportunities test old loyalties." *Southeast Asia and the rise of China*: The search for security. 2013, 165-175 Routledge.
- 84 Ibid
- ⁸⁵ Reuters. 2023. "China development loans to emerging economies hit 13-year low in 2021," January, 24. Accessed January 20, 2024. https://www.reuters.com/markets/asia/china-development-loans-emerging-economies-hit-13-year-low-2021-study-2023-01-24/.
- ⁸⁶Ministry of Commerce of the People's Republic of China, National Bureau of Statistics and State Administration of Foreign Exchange. 2022. "2021 Statistical Bulletin of China's Outward Foreign Direct Investment," Accessed December 20, 2023. http://images.mofcom.gov.cn/fec/202211/20221118091910924.pdf.
- ⁸⁷ Association of Southeast Asian Nations. The Regional Comprehensive Economic Partnership(RCEP). Accessed January 20, 2024. https://asean.org/our-communities/economic-community/integration-with-global-economy/the-regional-comprehensive-economic-partnership-rcep/.

- ⁸⁸ ASEAN Briefing. 2023. "The Rise of Chinese Capital: Impact on ASEAN's Manufacturing Landscape," Accessed December 27, 2023. https://www.aseanbriefing.com/news/the-rise-of-chinese-capital-impact-on-aseans-manufacturing-landscape/#:~:text=China%20is%20the%20third%20largest,US%2418.65%20 billion%20in%202022.
- ⁸⁹ Ministry of Commerce of the People's Republic of China, National Bureau of Statistics and State Administration of Foreign Exchange. 2022. "2022 Statistical Bulletin of China's Outward Foreign Direct Investment," Accessed December 20, 2023. http://images.mofcom.gov.cn/fec/202310/20231030091915777.pdf.
- ⁹⁰ The Nation. 2023. "Chinese EV maker will invest 6 billion baht in Thai plant: BOI," December, 27. https://www.nationthailand.com/thailand/economy/40029179.
- ⁹¹Ministry of Commerce of the People's Republic of China, National Bureau of Statistics and State Administration of Foreign Exchange. 2022. "2022 Statistical Bulletin of China's Outward Foreign Direct Investment," Accessed December 20, 2023. http://images.mofcom.gov.cn/fec/202310/20231030091915777.pdf.
- ⁹²ASEAN Briefing. 2022. "2023 Foreign Investment Opportunities in Cambodia," 19 July. Accessed December 20, 2023. https://www.aseanbriefing.com/news/2023-foreign-investment-opportunities-in-cambodia/.
- ⁹³Levitt, T, "Exploit the product life cycle," *Cambridge, MA, USA: Graduate School of Business Administration*, 43, Harvard University, 1965.
- ⁹⁴ China.org.cn. 2015. "Report on the Work of the Government (2015)," Accessed December 30, 2023. http://www.china.org.cn/chinese/2015-03/17/content 35077119.htm.
- ⁹⁵ Li, J. "China's Outward FDI: A Study of Push and Pull Factors in Selected Asian Countries," *PSAKU International Journal of Interdisciplinary Research* 3, no. 1, 2014.
- ⁹⁶Ministry of Commerce of the People's Republic of China, National Bureau of Statistics and State Administration of Foreign Exchange. 2022. "2022 Statistical Bulletin of China's Outward Foreign Direct Investment," Accessed December 20, 2023. http://images.mofcom.gov.cn/fec/202310/20231030091915777.pdf.
- ⁹⁷Chiang, M.-H., & de Micheaux, E. L, "China's outward foreign direct investment in Southeast Asia: Analyzing the Chinese state's strategies and potential influence," *Thunderbird International Business Review* 64, no. 6, 2022, 581-593.
- ⁹⁸Ministry of Commerce of the People's Republic of China, National Bureau of Statistics and State Administration of Foreign Exchange. 2022. "2022 Statistical Bulletin of China's Outward Foreign Direct Investment," Accessed December 20, 2023. http://images.mofcom.gov.cn/fec/202310/20231030091915777.pdf.
- ⁹⁹ Investment Promotion Department. 2021. "Foreign & Domestic Investment Projects by Country," Accessed December 29, 2023. https://investlaos.gov.la/resources/statistics/.
- ¹⁰⁰ Council for the Development of Cambodia. "The amount of foreign investment received by Cambodia," Accessed December 29, 2023. http://www.cambodiainvestment.gov.kh/investment-environment/investment-rend.htm. Institute of International Trade and Economic Co-operation, Ministry of Commerce, Economic and Commercial Department of the Embassy of China in Cambodia, Department of Foreign Investment and Economic Co-operation, Ministry of Commerce. Foreign Investment Cooperation Country (Region) Guide to Cambodia (2022 Edition). Accessed December 29, 2023. https://www.mofcom.gov.cn/dl/gbdqzn/upload/jianpuzhai.pdf.
- ¹⁰¹ China International Development Cooperation Agency. 2018. "White Paper on China's Foreign Aid," Accessed January 26, 2024. http://www.cidca.gov.cn/2018-08/06/c_129925064_2.htm; Luo. Z.H. 2022. "Leading International Cooperation Against COVID-19 and Promoting High-quality Development of Foreign Aid," China International Development Cooperation Agency. Accessed January 28, 2024. http://en.cidca.gov.cn/2022-06/13/c_770452.htm.

- ¹⁰² Embassy of the People's Republic of China in Malaysia. 2021. "The Chinese Government has decided to donate 500,000 doses of Sinovac Covid-19 Vaccine to the Malaysian Government," Accessed December 20, 2023. http://my.china-embassy.gov.cn/eng/sgxw/202106/t20210621_8921090.htm. Liang, F.L. 2020. "China's COVID-19 Assistance to Southeast Asia: Uninterrupted Aid amid Global Uncertainties," Accessed December 20, 2023. https://www.iseas.edu.sg/wp-content/uploads/2020/04/ISEAS_Perspective_2020_58.pdf.
- ¹⁰³ China's Overseas Development Finance Database. Accessed December 20, 2023. https://www.bu.edu/gdp/chinas-overseas-development-finance/.
- ¹⁰⁴Liu, T., Wang, X. and Woo, W.T., "The road to currency internationalization: Global perspectives and Chinese experience," *Emerging Markets Review* 38, 2019, 73-101.
- ¹⁰⁵Ministry of Commerce of the People's Republic of China, National Bureau of Statistics and State Administration of Foreign Exchange. 2022. "2022 Statistical Bulletin of China's Outward Foreign Direct Investment," Accessed December 20, 2023. http://images.mofcom.gov.cn/fec/202310/20231030091915777. pdf; Statista. 2023. Annual Outflow of foreign direct investment (FDI) from China between 2012 and 2022. https://www.statista.com/statistics/858019/china-outward-foreign-direct-investment-flows/
- ¹⁰⁶ Zhang, L. and Tao, K. 2014. "The benefits and costs of renminbi internationalization," Asian Development Bank Institute Working Paper. Accessed January 1, 2024. file:///D:/google/SSRN-id2441110.pdf.
- ¹⁰⁷Reuters. 2023. "China ramps up yuan internationalisation under Belt and Road Initiative," October 19. Accessed January 1, 2024. https://www.reuters.com/markets/currencies/china-ramps-up-yuan-internationalisation-underbelt-road-initiative-2023-10-19/.
- ¹⁰⁸ People's Bank of China. "2023 RMB Internationalization Report," Accessed January 1, 2024. http://www.pbc.gov.cn/goutongjiaoliu/113456/113469/5114765/2023102720175126516.pdf.
- ¹⁰⁹ Sussangkarn, C. et al. 2019. "Local Currency Contribution to the CMIM," The ASEAN+3 Macroeconomic Research Office (AMRO). January. Accessed February 9, 2024. https://www.amro-asia.org/wp-content/uploads/2021/10/Local-Currency-Contribution-to-the-Chiang-Mai-Initiative-Multilateralisation-Summary-Paper.pdf ff.
- ¹¹⁰China Daily. 2022. "RMB usage in ASEAN countries continues to grow," Finance. Accessed January 1, 2024. https://global.chinadaily.com.cn/a/202209/19/WS6327d641a310fd2b29e786b1.html.
- ¹¹¹ Financial Society of Guangxi. 2023. "2023 Report on Use of RMB in ASEAN Countries," China Financial Press.
- ¹¹² Ibid.
- ¹¹³ Saiz, H. P. and Zhang L.M. 2023. "Renminbi Usage in Cross Border Payments: Regional Patterns and the Role of Swap Lines and Offshore Clearing Banks," Accessed January 1, 2024. IMF Working Paper.
- ¹¹⁴ Veugelers, R, "The challenge of China's rise as a science and technology powerhouse," *Bruegel policy contribution* 19, 2017.
- ¹¹⁵ Xinhua News. 2021. September 7. Accessed January 2, 2024. http://www.news.cn/money/20210907/96cde6 aa9ed341d1af7864e0837ab36c/c.html
- ¹¹⁶ Xinhua News.2023. "China and Cambodia cooperate to promote cross-border QR code payment interconnection," 10 July. Accessed January 2, 2024. http://www.news.cn/2023-07/10/c_1129742367.htm.
- ¹¹⁷ Xinhua News. 2023. "UnionPay International accelerates cross-border QR code business interconnection to serve the BRI," 20, October. Accessed January 2, 2024. http://www.news.cn/money/20231020/2f7adf7465484 c5eaf91bb2e9c629a6c/c.html.
- ¹¹⁸ IMF. 2023. "Renminbi Usage in Cross Border Payments: Regional Patterns and the Role of Swap Lines and Offshore Clearing Banks," Accessed January 2, 2024. https://www.imf.org/en/Publications/WP/Issues/2023/03/31/Renminbi-Usage-in-Cross-Border-Payments-Regional-Patterns-and-the-Role-of-Swaps-Lines-and-531684.
- ¹¹⁹ Cross-Border Interbank Payment System. "Introduction to CIPS system," Accessed January 2, 2024. https://www.cips.com.cn/cips/gywm/cipsxt/xtjj/index.html.

- ¹²⁰ Cross-Border Interbank Payment System. "CIPS Global Services," Accessed January 2, 2024. https://www.cips.com.cn/cips/sy/index.html.
- ¹²¹ IMF. 2023. "Renminbi Usage in Cross Border Payments: Regional Patterns and the Role of Swap Lines and Offshore Clearing Banks," Accessed January 2, 2024. https://www.imf.org/en/Publications/WP/Issues/2023/03/31/Renminbi-Usage-in-Cross-Border-Payments-Regional-Patterns-and-the-Role-of-Swaps-Lines-and-531684.
- ¹²² Industrial and Commercial Bank of China Limited. 2022. Accessed January 2, 2024. https://m.icbc.com.cn/page/749479277094764544.html.
- ¹²³ The Phnom Penh Post. 2024. "Cambodia looks to join China's CIPS payment system," January 2. Accessed January 2, 2024. https://www.phnompenhpost.com/business/cambodia-looks-join-chinas-cips-payment-system.
- ¹²⁴Cross-Border Interbank Payment System. "Introduction to CIPS system," Accessed January 2, 2024. https://www.cips.com.cn/cips/gywm/cipsxt/xtjj/index.html.
- ¹²⁵ People's Bank of China Digital RMB Research and Development Working Group. 2021. "Research and Development Progress of China's Digital RMB White Paper," Accessed January 2, 2024. http://www.pbc.gov.cn/goutongjiaoliu/113456/113469/4293590/2021071614200022055.pdf.
- ¹²⁶ China-ASEAN Business Council. 2023. "Chinese payment industry in Laos," February, 15. Accessed January 2, 2024. http://www.china-aseanbusiness.org.cn/index.php?m=content&c=index&a=show&catid=6&id=44663.
- ¹²⁷ Industrial and Commercial Bank of China Limited. 2023. "The multilateral central bank digital currency bridge initiative has made significant advancements, positioning it as a prospective global cross-border payment infrastructure.," Accessed January 2, 2024. https://wap.icbc.com.cn/page/850320960942051328.html.
- 128 Nikkei Asian. 2023. "Cambodia chalks up 10m Bakong digital currency accounts," Accessed January 2, 2024. https://asia.nikkei.com/Business/Technology/Cambodia-chalks-up-10m-Bakong-digital-currency-accounts#:~:text=The%20Bakong%2C%20perhaps%20the%20world's,total%20population%20of%2016%20million.
- ¹²⁹ The Central Bank of Malaysia, 2022. "Digital currencies: A new frontier," Accessed January 2, 2024. https://www.bnm.gov.my/documents/20124/5915429/fsb3_en_box3.pdf.
- ¹³⁰ Chiang, M.-H., & de Micheaux, E. L, "China's outward foreign direct investment in Southeast Asia: Analyzing the Chinese state's strategies and potential influence," *Thunderbird International Business Review* 64, no. 6, 2022, 581-593.

References

- Arase, D. 2015. "China's two silk roads initiative: what it means for Southeast Asia," *Southeast Asian Affairs* 25-45.
- Armijo, L.E. & Katada, S.N. 2015. "Theorizing the financial statecraft of emerging powers," *New Political Economy* 20, no. 1: 42-62.
- Armijo, L.E. Tirone, D.C. & Chey, H.K. 2019. "The monetary and financial powers of states: theory, dataset, and observations on the trajectory of US dominance," *New Political Economy* 25, no. 1: 1-21.
- Ba, A.D. 2019. "China's 'Belt and Road' in Southeast Asia: constructing the strategic narrative in Singapore," *Asian Perspective* 43, no. 2: 249-272.
- Boston University Global Development Policy Center. 2023. China's Overseas Development Finance Database.
- Chellaney, B. 2017. "China's Debt-Trap Diplomacy," Project Syndicate. Accessed June 1, 2023. https://www.project-syndicate.org/commentary/china-one-belt-one-road-loans-debt-by-brahma-chellaney-2017-01.

- Chey, H.K. 2018. "The international politics of reactive currency statecraft: Japan's reaction to the rise of the Chinese renminbi," *New Political Economy* 1-20.
- Chin, K.F. 2021. "Malaysia's Perception and Strategy toward China's BRI Expansion: Continuity or Change?" *The Chinese Economy* 1-11.
- Chheang, V. 2018. "China's economic statecraft in Southeast Asia," ISEAS Perspective 48.
- Cooper, R.N. 1968. "The economics of interdependence: economic policy in the Atlantic community," *International Economic Relations* 302.
- Dayant, A., Stanhope, G., and Rajah, R. 2023. *Southeast Asia Aid Map Key Findings Report*. Lowy Institute. Accessed January 28, 2024. https://www.lowyinstitute.org/publications/southeast-asia-aid-map-key-findings-report.
- Drezner, D.W. 2009. "Bad debts: Assessing China's financial influence in great power politics," *International Security* 34, no. 2: 7-45.
- Fortune. 2021. *Ranking Fortune 500* (2021). Accessed June 1, 2023. https://fortune.com/ranking/global500/2021/.
- Gong, X. 2019. "The Belt & Road Initiative and China's influence in Southeast Asia," *The Pacific Review* 32, no. 4: 635-665.
- Huang, P.C.C. 2020. "A new integrative vision: China's Belt-Road initiative and its Asian Infrastructure Investment Bank," *Modern China* 46, no. 5: 463-489.
- Horn, S., Reinhart, C.M. and Trebesch, C. 2021. "China's overseas lending," *Journal of International Economics* 133.
- IMF. 2022. IMF Data (Access to Macroeconomic and Financial Data). https://data.imf.org/?sk= B83F71E8-61E3-4CF1-8CF3-6D7FE04D0930&sId=1503344242134.
- Katada, S.N., Roberts, C. & Armijo, L. E. 2017. "The varieties of collective financial statecraft: the BRICS and China," *Political Science Quarterly* 132, no.3: 403-433.
- Kastner, S.L. & Pearson, M.P. 2021. "Exploring the parameters of China's economic influence," *Studies in Comparative International Development* 56: 18-44.
- Keohane, R.O. & Nye, J.S. 1973. "Power and interdependence," *Global Politics and Strategy* 15, no. 4.
- Keohane, R.O. and Nye, J.S. 1988. "Power and interdependence in the information age," *Foreign Affairs* 77, no. 5: 81-94.
- Kong, B. & Gallagher, K.P. 2017. "Globalizing Chinese energy finance: the role of policy banks," *Journal of Contemporary China* 26: 108.
- Larsen, M.L., Voituriez, T. and Nedopil, C. 2023. "Chinese overseas development funds: An assessment of their sustainability approaches," *Journal of International Development*.
- Liao, J.C. & Dang, N.T. 2019. "The nexus of security and economic hedging: Vietnam's strategic response to Japan-China infrastructure financing competition," *The Pacific Review* 1-28.
- Li, H. 2017. "Chinese economic statecraft: commercial actors, grand strategy, and state control," *Journal of Chinese Political Science* 22, no. 4: 693-694.
- Lim, D.J. & Mukherjee, R. 2017. "What money can't Buy: the security externalities of China's economic statecraft in Post-War Sri Lanka," *Asian Security* 1-20.
- Lim, G., Li, C., & Ji, X. 2021. "Chinese financial statecraft in Southeast Asia: an analysis of China's infrastructure provision in Malaysia," *The Pacific Review* 35, no. 4: 1-29.
- Liu, J. 2015. "The Operational Mechanism of the United States' Financial Sanctions and Its Clarification," Working Paper, China's Ministry of Education's Humanities and Social Sciences Youth Programme.
- Liu, Z.Z. 2023. Sovereign funds: How the Communist party of China finances its global ambitions. Harvard University Press.

- Macikenaite, V. 2020. "China's economic statecraft: the use of economic power in an interdependent world," *Journal of Contemporary East Asia Studies* 9(2): 108-126.
- Mayer, M. & Zhang, X. 2020. "Theorizing China-world integration: socio-spatial reconfigurations and the modern silk roads," *Review of International Political Economy* 28, no. 4: 974-1003.
- Mishra, R. 2016. "Asian Infrastructure Investment Bank: An Assessment," *India Quarterly* 72, no. 2: 163-176.
- Paschel, T.S. 2019. "Statecraft, capital, and the politics of difference," *Ethnic and Racial Studies* 42, no. 8: 1327-1332.
- Putnam, R.D. 1988. "Diplomacy and domestic politics: the logic of two-level game," *International Organiation* 42, no. 3.
- RMB Internationalization Report in 2022. People's Bank of China https://www.gov.cn/xinwen/2022-09/24/5711660/files/003e0bd04d4742a5a06869fdc37ea8c8.pdf.
- Singh, A. 2020. "The myth of 'debt-trap diplomacy' and realities of Chinese development finance," *Third World Quarterly* 42, no. 2: 239-253.
- Soong, J.J. 2022. "The political economy of China's rising role in regional international organizations: are there strategies and policies of the Chinese way considered and applied?" *The Chinese Economy* 55, no. 4: 243-254.
- Song, G.Y. 2019. "China's economic strategy in Asia," *Asian Education and Development Studies* 8, no. 1: 2-13.
- Strange, S. 1988. States and markets. London: Pinter Publishers.
- Trinidad, D.D. 2016. "Institutional mismatch and Chinese aid in the Philippines: challenges and implications," *Asian Perspective* 40, no. 2: 299-328.
- Wang, Y.C. Tsai, J.J. & Chen, X.Y. 2021. "The impact of RMB internationalization and international situations on China's foreign exchange market: dynamic linkages between USD/CNY and SDR/CNY'," *Emerging Markets Finance and Trade*, *Taylor & Francis Journals* 57, no. 5: 1437-1454.
- Wang, Z.H. 2017. "China's exchange rate policy making international pressures meet domestic politics," *Asian Studies Review* 41, no. 1: 20-39.
- Wen, S. 2023. "Expanding global use of CIPS, e-CNY the best way to resist US' sanctioning", Global Times. Accessed January 20, 2023. https://www.globaltimes.cn/page/202305/1290672.shtml.
- Weiss, L. & Elizabeth, T. 2020. "Developmental state or economic statecraft? where, why and how the difference matters," *New Political Economy* 1-18.
- White Paper on "China's International Development Cooperation in the New Era," Accessed June 12, 2023. http://www.cidca.gov.cn/2021-01/10/c_1210973082.htm.
- Wu, F & Wei, K.D. 2014. "From financial assets to financial statecraft: the case of China and emerging economies of Africa and Latin America," *Journal of Contemporary China* 23, no. 89: 781-803.
- Wu, S & Pan, Q.Z. 2018. "Financial cooperative potential between China and belt and road countries," Emerging Markets Finance and Trade, Taylor & Francis Journals 55, no. 5: 1-16.
- Xu, X.H. 2020. "Policy and institutional reforms of China's economic aid: motives and implications," *Economic and Political Studies* 8, no. 3: 1-22.
- Zhang, X.T. & Keith, J. 2017. "From wealth to power: China's new economic statecraft," *The Washington Quarterly* 40, no. 1: 185–203.
- Zhao, H. 2018. "China-Japan competes for infrastructure investment in Southeast Asia: geopolitical rivalry or healthy competition?" *Journal of Contemporary China* 28, no. 118: 1-17.